

# Disaster Relief Fund: Monthly Report

as of January 31, 2025

February 12, 2025 Fiscal Year 2025 Report to Congress



Federal Emergency Management Agency

### Message from the Administrator

February 12, 2025

I am pleased to present the following, "Disaster Relief Fund: Monthly Report," which has been prepared by the Federal Emergency Management Agency.

This document has been compiled pursuant to language set forth in the Fiscal Year (FY) 2025 Further Continuing Appropriations and Extensions Act (P.L. 118-158), which extends the terms and conditions of the FY 2024 Department of Homeland Security Appropriations Act (P.L. 118-47) and in the Coronavirus Aid, Relief, and Economic Security Act (P.L. 116-136).

Pursuant to congressional requirements, this report is being provided to the following Members of Congress:

The Honorable Tom Cole Chairman, House Appropriations Committee

The Honorable Rosa DeLauro Ranking Member, House Appropriations Committee

The Honorable Susan Collins Chair, Senate Appropriations Committee

The Honorable Patty Murray Vice Chair, Senate Appropriations Committee

Inquiries relating to this report may be directed to Greg James (228) 229-9864.

directed to Greg James (228) 229-9864.

Cam Hamilton Senior Official Performing the Duties of Administrator Federal Emergency Management Agency



## Disaster Relief Fund: Monthly Report as of January 31, 2025

### Table of Contents

I.	Legislative Language	1
II.	Background	3
Appen	dix A: DRF Appropriations Summary	4
Appen	dix B: DRF Funding Activity	5
Appen	dix C: Obligations and Estimates by Spending Category	11
Appen	dix D: Allocations, Obligations, & Expenditures	12
Appen	dix E: Fund Exhaustion Date	. 15
Appen	dix F: DRF Cost Estimation Bridge Table	. 16
Appen	dix G: BRIC-PDM History and Fund Status	19

### I. Legislative Language

This document has been compiled pursuant to language set forth in the Fiscal Year (FY) 2025 Further Continuing Appropriations and Extensions Act (P.L. 118-158), which extends the terms and conditions of FY 2024 Department of Homeland Security (DHS) Appropriations Act (P.L. 118-47) and in the Coronavirus Aid, Relief, and Economic Security Act (P.L. 116-136).

#### P.L. 118-158 states:

The following sums are hereby appropriated, out of any money in the Treasury not otherwise appropriated, and out of applicable corporate or other revenues, receipts, and funds, for the several departments, agencies, corporations, and other organizational units of Government for fiscal year 2025, and for other purposes, namely:

SEC. 101. Such amounts as may be necessary, at a rate for operations as provided in the applicable appropriations Acts for fiscal year 2024 and under the authority and conditions provided in such Acts, for continuing projects or activities (including the costs of direct loans and loan guarantees) that are not otherwise specifically provided for in this Act, that were conducted in fiscal year 2024, and for which appropriations, funds, or other authority were made available in the following appropriations Acts:

... (6) The Department of Homeland Security Appropriations Act, 2024 (division C of Public Law 118–47), except section 546(e), and including sections 102 through 105 of title I of division G of Public Law 118–47.

#### P.L. 118-47 (referenced above) states:

SEC. 306. The reporting requirements in paragraphs (1) and (2) under the heading "Federal Emergency Management Agency—Disaster Relief Fund" in the Department of Homeland Security Appropriations Act, 2015 (Public Law 114-4), related to reporting on the Disaster Relief Fund, shall be applied in fiscal year 2024 with respect to budget year 2025 and current fiscal year 2024, respectively-

- (1) in paragraph (1) by substituting "fiscal year 2025" for "fiscal year 2016"; and
- (2) in paragraph (2) by inserting "business" after "fifth".

#### P.L. 114-4 (referenced above) states:

*Provided*, That the Administrator of the Federal Emergency Management Agency shall submit to the Committees on Appropriations of the Senate and the House of Representatives the following reports, including a specific description of the methodology and the source data used in developing such reports...

- (2) an estimate or actual amounts, if available, of the following for the current fiscal year shall be submitted not later than the fifth day of each month, and shall be published by the Administrator on the Agency's Web site not later than the fifth day of each month:
  - (A) a summary of the amount of appropriations made available by source, the transfers executed, the previously allocated funds recovered, and the commitments, allocations, and obligations made;
  - (B) a table of disaster relief activity delineated by month, including-
    - (i) the beginning and ending balances;
    - (ii) the total obligations to include amounts obligated for fire assistance, emergencies, surge, and disaster support activities;
    - (iii) the obligations for catastrophic events delineated by event and by state; and
    - (iv) the amount of previously obligated funds that are recovered;
  - (C) a summary of allocations, obligations, and expenditures for catastrophic events delineated by event;
  - (D) in addition, for a disaster declaration related to Hurricane Sandy, the cost of the following categories of spending: public assistance, individual assistance, mitigation, administrative, operations, and any other relevant category (including emergency measures and disaster resources); and
  - (E) the date on which funds appropriated will be exhausted...

#### P.L. 116-136 states:

*Provided further*, That every 30 days the Administrator shall provide the Committees on Appropriations of the Senate and the House of Representatives both projected and actual costs for funds provided under this heading for major disasters and any other expenses...

This report covers activities as of January 31, 2025.

### II. Background

P.L. 118-47 requires that the Federal Emergency Management Agency (FEMA) Administrator provide a report by the fifth business day of each month on the Disaster Relief Fund (DRF) that includes a funding summary, a table delineating DRF funding activities each month by state and event, a summary of the funding for the catastrophic events, and the fund exhaustion date, or end-of-fiscal-year balance.

P.L. 116-136 requires that both projected and actual costs for funds provided by it for major disasters and any other expenses be provided to the House and Senate Appropriations Committees.

Consequently, the following report elements are included:

- 1. Appendix A is an appropriations summary that includes a synopsis of the amount of appropriations made available by source, the transfers executed, the previously allocated funds recovered, and the commitments, allocations, and obligations.
- 2. Appendix B presents details on the DRF funding activities delineated by month.
- 3. Appendix C presents obligations and estimates by spending category for Hurricanes Sandy, Harvey, Irma, and Maria; Coronavirus Disease 2019 (COVID-19); and declarations since August 1, 2017.
- 4. Appendix D presents funding summaries for the current active catastrophic events including the allocations, obligations, and expenditures.
- 5. Appendix E presents the fund exhaustion date, or end-of-fiscal-year balance.
- 6. Appendix F presents a bridge table that provides explanation for the monthly and baseline change for all activities to include details for catastrophic events.
- 7. Appendix G presents the fund history and current status of the Building Resilient Infrastructure and Communities (BRIC)/Predisaster Mitigation (PDM) program.

### Disaster Relief Fund Congressional Monthly Report as of January 31, 2025

(Dollars in Millions)

	Major Declarations	Base	Total
Carryover From FY 2024	\$ 2,033	\$ 497	\$ 2,530
Further Continuing Appropriations and Extensions Act, 2025 (1)	20,261		20,261
Disaster Relief Supplemental Appropriations Act, 2025 (1)	28,000	1,000	29,000
FY 2025 Recoveries	2,762	173	2,935
Total Budget Authority	53,056	1,670	54,726
Actual/Anticipated Transfers to DADLP (2)	(137)		(137)
Actual 6% for Predisaster Mitigation per DRRA (3)	(208)		(208)
Anticipated Transfers to OIG (1)	, ,	(4)	(4)
Revised Budget Authority	52,711	1,666	54,377
Obligations (4)	(35,319)	(250)	(35,569)
Balance	17,392	1,416	18,808
Projections for the Remainder of FY 2025			
Projected FY 2025 Additional Obligations			
Based on Existing Spend Plans			
Non-Catastrophic Disasters			
Catastrophic Disasters	(30,614)		(30,614)
DRS and Other		(332)	(332)
Subtotal Existing Spend Plans	(30,614)	(332)	(30,946)
Based on 10-year Average			
Non-Catastrophic Disasters	(1,624)	(2.24)	(1,624)
EM, FMAG, and SU		(301)	(301)
Subtotal 10-year Average	(1,624)	(301)	(1,925)
<b>Total Projected FY 2025 Additional Obligations</b>	(32,238)	(633)	(32,871)
Projected Additional Recoveries	2,238	27	2,265
Balance	\$ (12,608)	\$ 810	\$ (11,798)

#### Notes:

- (1) Pursuant to P.L. 118-158, American Relief Act, 2025, Division A, Further Continuing Appropriations and Extensions Act, 2025 and Division B, Disaster Relief Supplemental Appropriations Act, 2025, which appropriated \$29 billion to the DRF.
- (2) Pursuant to P.L. 116-260, FY 2021 DHS Appropriations Act and Coronavirus Response and Relief Supplemental Appropriations Act, 2021.
- (3) Pursuant to the Disaster Recovery Reform Act (DRRA) (P.L. 115-254). See Appendix G for additional information regarding the BRIC program balance. The BRIC funding continues to be available to FEMA for other purposes should the DRF Majors balance drop too low to cover immediate response or recovery needs.
- (4) As of January 31, 2025, unobligated commitments were \$535 million and uncommitted/unobligated allocations totaled \$937 million.

Source of financial information is the Integrated Financial Management Information System (IFMIS).

#### Disaster Relief Fund Monthly Obligations FY 2025 DRF Monthly Spend Plan (FY 2025) (S in millions) as of January 31, 2025

				23 01		-							
	Oct-24	<u>Nov-24</u>	<u>Dec-24</u>	<u>Jan-25</u>	<u>Feb-25</u>	Mar-25	<u>Apr-25</u>	May-25	<u>Jun-25</u>	<u>Jul-25</u>	Aug-25	Sep-25	<u>Total</u>
Beginning of Month DRF Balance	\$ 2,484 \$	6,830 \$	4,045 \$	30,399 \$	18,807 \$	13,696	\$ 9,696 \$	7,035 \$	3,247 \$	(412) \$	(4,333) \$	(7,158)	(11,798)
FY 2025 Continuing Appropriations Act (1)	20,261												
FY 2025 Supplemental			29,000										
Actual/Anticipated Transfers to/from DADLP	(137)												
Predisaster Mitigation (3)	(23)		(103)	(82)									
Anticipated Transfers to USAID	(10)			10									
Anticipated Transfers to OIG (1)			(4)										
Total Available Major Declarations	22,575 22,093	6,830 6,381	32,938 31,505	30,327 28,862	18,807 17,391	13,696 12,351	9,696 8,429	7,035 5,845	3,247 2,123	(412) (1,465)	(4,333) (5,324)	(7,158)	(11,798)
Base	482	449	1,433	1,465	1,416	1,345	1,267	1,190	1,124	1,053	991	(8,078) 920	(12,608) 810
DDF Dana Andridian													
DRF Base Activities Emergencies													
Monthly Actual/Estimated Obligations	(21)	12	(3)	(7)	(14)	(14)	(14)	(14)	(14)	(14)	(14)	(14)	(131)
Fire Management													
Monthly Actual/Estimated Obligations	(20)	(2)	(5)	(31)	(15)	(15)	(15)	(15)	(16)	(16)	(16)	(16)	(182)
Surge Monthly Actual/Estimated Obligations	(17)	6	1	_	(8)	(8)	(8)	(8)	(8)	(8)	(8)	(9)	(75)
Disaster Support & Other Activities	(17)	0			(0)	(0)	(0)	(0)	(0)	(0)	(0)	(2)	(13)
DRS Monthly Actual/Estimated Obligations	(78)	(36)	(16)	(19)	(35)	(42)	(41)	(30)	(34)	(26)	(34)	(72)	(463)
Other Monthly Actual/Estimated Obligations	(1)	(11)	(2)	-	(2)	(2)	(2)	(2)	(2)	(2)	(3)	(3)	(32)
Monthly Actual/Estimated Obligations	(79)	(47)	(18)	(19)	(37)	(44)	(43)	(32)	(36)	(28)	(37)	(75)	(495)
Total DRF Base Actual/Estimated Obligations	(137)	(31)	(25)	(57)	(74)	(81)	(80)	(69)	(74)	(66)	(75)	(114)	(883)
DRF DR Activities													
Average Monthly Major DR Activity (Non-Cat.)													
Monthly Actual/Estimated Obligations	(1,059)	(442)	(266)	(321)	(260)	(212)	(245)	(174)	(131)	(222)	(230)	(150)	(3,712)
Katrina Rita Wilma													
Initial FY 2025 Spend Plan Estimates	(7)	(8)	(2)	(1)	-	(5)	-	-	(4)	-	(1)	(25)	(53)
Monthly Actual/Estimated Obligations	(7)	(12)	(1)	(2)	(1)	(6)	(2)	-	(4)	-	(1)	(24)	(60)
Ike Initial FY 2025 Spend Plan Estimates	(1)	(9)	_	_	-	_	-	-	_	_	_	-	(10)
Monthly Actual/Estimated Obligations	(1)	(2)	(1)	(2)	(18)	(2)	-	(1)	-	-	-	(1)	(28)
Sandy													
Initial FY 2025 Spend Plan Estimates	(106)	(18)	(16)	(3)	(2)	(68)	(11)	(10)	(199)	(19)	(30)	(132)	(614)
Monthly Actual/Estimated Obligations WV Floods 4273	(106)	(119)	(77)	(1)	(2)	(15)	(5)	(20)	(139)	(20)	(37)	(149)	(690)
Initial FY 2025 Spend Plan Estimates	_	(1)	(1)	(1)	-	(1)	(1)	(1)	(1)	_	_	(1)	(8)
Monthly Actual/Estimated Obligations	-	-	-	(1)	(1)	(1)	(3)	(1)	-	-	-	(1)	(8)
LA Floods 4277													
Initial FY 2025 Spend Plan Estimates	(2)	(2)	(7)	-	-	(1)	-	-	-	-	-	(1)	(13)
Monthly Actual/Estimated Obligations  Matthew	(2)	-	(2)	(1)	(2)	(8)	-	(1)	-	-	-	(1)	(17)
Initial FY 2025 Spend Plan Estimates	(4)	(11)	(10)	_	(1)	_	-	_	_	_	_	-	(26)
Monthly Actual/Estimated Obligations	(4)	(2)	(14)	-	-	(5)	-	(3)	-	-	-	(9)	(37)
CA Winter Storms													
Initial FY 2025 Spend Plan Estimates	(1)	(15)	(3)	(28)	(10)	-	(1)	- (16)	- (2)	-	-	(1)	(59)
Monthly Actual/Estimated Obligations Harvey	(1)	-	-	-	(42)	-	-	(16)	(2)	-	-	(1)	(62)
Initial FY 2025 Spend Plan Estimates	(23)	(14)	(7)	(32)	(2)	(11)	(17)	(3)	(4)	(3)	(3)	(2)	(121)
Monthly Actual/Estimated Obligations	(23)	(9)	(2)	(3)	(11)	(32)	(15)	(11)	(4)	(3)	(2)	(1)	(116)
Irma													
Initial FY 2025 Spend Plan Estimates  Monthly Actual/Estimated Obligations	(19)	(6)	(5)	(15)	(5)	(11)	(10)	(7)	(17)	(4)	(11)	(16)	(126)
Monthly Actual/Estimated Obligations  Maria	(19)	(2)	(2)	(8)	(4)	(2)	(4)	(9)	(9)	(17)	(22)	(24)	(122)
Initial FY 2025 Spend Plan Estimates	(3,649)	(200)	(83)	(1,290)	(876)	(1,637)	(2,527)	(893)	(570)	(519)	(326)	(468)	(13,038)
Monthly Actual/Estimated Obligations	(3,649)	(228)	(795)	(5,613)	(462)	(220)	(131)	(292)	(268)	(201)	(119)	(994)	(12,972)
CA Wildfires 2017													
Initial FY 2025 Spend Plan Estimates	(14)	(5)	(4)	(7)	-	(20)	(2)	-	-	-	-	(26)	(78)
Monthly Actual/Estimated Obligations Florence	(14)	-	(1)	(1)	(5)	(47)	(1)	(7)	(8)	-	-	2	(82)
Initial FY 2025 Spend Plan Estimates	(1)	(15)	(14)	(1)	-	-	-	-	-	_	-	-	(31)
Monthly Actual/Estimated Obligations	(1)	(6)	(14)	(1)	(2)	-	(1)	-	(11)	-	-	(2)	(25)
Michael													
Initial FY 2025 Spend Plan Estimates	(7)	(20)	(5)	(7)	(20)	(8)	(8)	(5)	(9)	(8)	(4)	(165)	(266)
Monthly Actual/Estimated Obligations Yutu 4404	(7)	(14)	(2)	(6)	(145)	(3)	(14)	(9)	(11)	(10)	(14)	(26)	(261)
Yutu 4404 Initial FY 2025 Spend Plan Estimates	(1)		(1)	(2)	(1)	-	(1)	(2)		-		(1)	(9)
Monthly Actual/Estimated Obligations	(1)	-	-	(1)	(1)	(3)	(1)	(2)	-	(1)	-	(2)	(9)
						(-)							( )

#### Disaster Relief Fund Monthly Obligations FY 2025 DRF Monthly Spend Plan (FY 2025) (\$ in millions) as of January 31, 2025

CA Wildfires 2018	Oct-24	Nov-24	<u>Dec-24</u>	Jan-25	Feb-25	<u>Mar-25</u>	<u>Apr-25</u>	May-25	<u>Jun-25</u>	<u>Jul-25</u>	Aug-25	Sep-25	Total
Initial FY 2025 Spend Plan Estimates	(56)	(30)	(14)	(22)	(694)	(19)	(24) (18)	-	(17)	(12)	(2)	(3)	(860)
Monthly Actual/Estimated Obligations Nebraska Winter Storm 2019	(56)	(19)	(1)	(6)	(704)	(19)	(18)	-	(6)	(12)	(2)	(9)	(852)
Initial FY 2025 Spend Plan Estimates	_	(1)	_	(28)	_	(1)	(1)	_	_	_	_	(4)	(35)
Monthly Actual/Estimated Obligations		(3)	(32)	(28)	-	(1)	(1)			-	-	(4)	(41)
PR Earthquakes 4473		(3)	(32)			(-)	(1)					(.)	(11)
Initial FY 2025 Spend Plan Estimates	(5)	(8)	(17)	(6)	(8)	(10)	(2)	(25)	(45)	(58)	(16)	(14)	(214)
Monthly Actual/Estimated Obligations	(5)	(3)	(4)	(10)	(22)	(22)	(41)	(8)	(9)	(18)	(39)	(34)	(215)
COVID-19													
Initial FY 2025 Spend Plan Estimates	(4,076)	(897)	(553)	(1,533)	(1,753)	(1,458)	(1,477)	(2,379)	(2,437)	(1,446)	(1,147)	(2,602)	(21,758)
Monthly Actual/Estimated Obligations	(4,076)	(1,108)	(1,290)	(3,347)	(2,299)	(1,774)	(1,126)	(1,136)	(1,795)	(2,354)	(1,191)	(969)	(22,465)
CA Wildfires 2020	(4)	(* 0)	44.0		(4)	(4)			(0.0)		(4)		(4.5.0)
Initial FY 2025 Spend Plan Estimates	(2)	(19)	(16)	- (2)	(1)	(3)	-	- (5)	(83)	-	(2)	-	(126)
Monthly Actual/Estimated Obligations	(2)	(6)	(1)	(2)	(5)	(22)	-	(5)	(78)	-	(2)	-	(123)
Laura Initial FY 2025 Spend Plan Estimates	(150)	(64)	(16)	(41)	(37)	(74)	(26)	(29)	(31)	(27)	(35)	(3)	(533)
Monthly Actual/Estimated Obligations	(150)	(54)	(53)	(28)	(36)	(80)	(20)	(33)	(36)	(28)	(26)	(12)	(556)
Oregon Wildfires 2020	(150)	(3.)	(55)	(20)	(50)	(00)	(20)	(55)	(30)	(20)	(20)	(12)	(550)
Initial FY 2025 Spend Plan Estimates	(7)	(18)	(14)	(14)	(6)	(10)	(1)	(12)	(15)	-	(32)	(3)	(132)
Monthly Actual/Estimated Obligations	(7)	(9)	-	(33)	(6)	(11)	(14)	(16)	(19)	-	(10)	(3)	(128)
Ida	•						•					· ·	
Initial FY 2025 Spend Plan Estimates	(117)	(197)	(104)	(86)	(29)	(201)	(80)	(170)	(179)	(97)	(154)	(58)	(1,472)
Monthly Actual/Estimated Obligations	(117)	(64)	(164)	(136)	(195)	(143)	(71)	(210)	(199)	(105)	(202)	(68)	(1,674)
Fiona													
Initial FY 2025 Spend Plan Estimates	(145)	(123)	(64)	(102)	(57)	(57)	(60)	(103)	(79)	(40)	(44)	(39)	(913)
Monthly Actual/Estimated Obligations	(145)	(59)	(47)	(32)	(88)	(98)	(78)	(90)	(86)	(64)	(65)	(87)	(939)
Ian Initial FY 2025 Spend Plan Estimates	(97)	(127)	(145)	(110)	(81)	(126)	(85)	(80)	(83)	(151)	(165)	(183)	(1,433)
Monthly Actual/Estimated Obligations	(97)	(43)	(31)	(49)	(80)	(112)	(86)	(78)	(84)	(121)	(136)	(324)	(1,433)
Hawaii Wildfires	(27)	(43)	(31)	(47)	(00)	(112)	(00)	(70)	(04)	(121)	(150)	(324)	(1,241)
Initial FY 2025 Spend Plan Estimates	(53)	(69)	(85)	(43)	(136)	(40)	(37)	(26)	(13)	(62)	(21)	(37)	(622)
Monthly Actual/Estimated Obligations	(53)	(76)	(20)	(72)	(70)	(46)	(20)	(24)	(21)	(14)	(33)	(144)	(593)
Idalia	` '	• 1	· ´	• •	· ·	, ,	· í	• •	, ,	` ^	, ,	, ,	
Initial FY 2025 Spend Plan Estimates	(23)	(16)	(15)	(9)	(18)	(20)	(33)	(22)	(15)	(13)	(29)	(182)	(395)
Monthly Actual/Estimated Obligations	(23)	(27)	(4)	(16)	(11)	(11)	(25)	(8)	(24)	(19)	(4)	(202)	(374)
Kentucky Floods 2022													
Initial FY 2025 Spend Plan Estimates	(10)	(14)	(7)	(5)	(4)	(11)	(113)	(5)	(4)	(1)	(1)	(31)	(206)
Monthly Actual/Estimated Obligations	(10)	(3)	(2)	(41)	(16)	(13)	(100)	(5)	(4)	(18)	(1)	(28)	(241)
Texas Floods Initial FY 2025 Spend Plan Estimates	(36)	(67)	(27)	(25)	(8)	(14)	(46)	(14)	(19)	(10)	(5)	(21)	(292)
Monthly Actual/Estimated Obligations	(36)	(37)	(31)	(17)	(11)	(20)	(28)	(11)	(82)	(16)	(5)	(17)	(311)
Bervl	(30)	(37)	(31)	(17)	(11)	(20)	(26)	(11)	(62)	(10)	(3)	(17)	(311)
Initial FY 2025 Spend Plan Estimates	(38)	(49)	(89)	(36)	(25)	(31)	(37)	(18)	(44)	(10)	(14)	(7)	(398)
Monthly Actual/Estimated Obligations	(38)	(54)	(27)	(39)	(18)	(9)	(42)	(5)	(9)	(16)	(6)	(59)	(322)
Helene													
Initial FY 2025 Spend Plan Estimates	(4,913)	(1,140)	(1,047)										(7,100)
Monthly Actual/Estimated Obligations	(4,913)	(504)	(526)	(616)	(591)	(1,136)	(729)	(1,396)	(665)	(720)	(662)	(990)	(13,448)
Milton													
Initial FY 2025 Spend Plan Estimates	(1,953)	(298)	(454)	(70)	(212)	(120)	(42)	(422)	(1(4)	(1(0)	(225)	(470)	(2,705)
Monthly Actual/Estimated Obligations	(1,953)	(425)	(263)	(78)	(213)	(129)	(43)	(433)	(164)	(160)	(225)	(476)	(4,562)
CA Wildfires 2025 Initial FY 2025 Spend Plan Estimates													_
Monthly Actual/Estimated Obligations				(1,271)									(1,271)
Actual/Estimated Major Declaration Obligations				(1,2/1)	-	•		-	-			-	(1,2/1)
Tetun Estimated Major Beelaration Obligations													
Total DR Actual/Estimated Obligations	(16,575)	(3,330)	(3,660)	(11,754)	(5,320)	(4,202)	(2,864)	(4,002)	(3,868)	(4,139)	(3,034)	(4,809)	(67,557)
Monthly Recoveries	921	576	1,146	291	283	283	283	283	283	284	284	283	5,200
Major Declaration Actuals/Estimated	822	557	1,099	283	280	280	280	280	280	280	280	279	5,000
Base Actuals/Estimated	99	19	47	8	3	3	3	3	3	4	4	4	200
DRF Available at End of Month (Including Recoveries)	\$ 6,784 \$	4,045 \$	30,399 \$	18,807 \$	13,696 \$	9,696 \$	7,035	3,247 \$	(412) \$	(4,333) \$	(7,158) \$	(11,798)	
N /		-	-		-	-	-						

Notes:

<sup>(1)</sup> Pursuant to P.L 118-158, American Relief Act, 2025, Division A, Further Continuing Appropriations and Extensions Act, 2025 and Division B, Disaster Relief Supplemental Appropriations Act, 2025, which appropriated \$29 billion to the DRF.

(2) Pursuant to P.L. 116-260, FY 2021 DHS Appropriations Act and Coronavirus Response and Relief Supplemental Appropriations Act, 2021.

(3) Pursuant to the Disaster Recovery Reform Act (DRRA) (P.L. 115-254). See Appendix G for additional information regarding the BRIC program balance. The BRIC funding continues to be available to FEMA for other purposes should the DRF Majors balance drop too low to cover immediate response or recovery needs.

	Cumulative Obligations Through FY 2024	October	November	December	January	February	March	April	May	June	July	August	September	FY 2025 Total
Event/DR	2024	Actual	Actual	Actual	Actual	Estimated	F 1 2023 Total							
Katrina Rita Wilma														
1602-FL	(233)			\$ - \$			- \$	- \$	- \$		- \$			\$ -
1603-LA	(32,927)	(7)	(12)	(1)	(2)	(1)	(5)	-	-	(4)	-	(1)	(23)	
1604-MS	(10,108)	-	-	-	-	-	-	(2)	-	-	-	-	(1)	
1605-AL 1606-TX	(1,038) (1,877)		Ī	-	-	-	-	-	-	-	-	-	-	-
1607-LA	(1,916)		_	_		_	(1)	_		-	_		_	(1)
1609-FL	(2,565)	_	_	_	_	_	- (1)	_	_	_	_	_	_	- (1)
	(50,664)	(7)	(12)	(1)	(2)	(1)	(6)	(2)	-	(4)	-	(1)	(24)	(60)
Ike														(5.0)
1791-TX	(4,368)	(1)	(2)	(1)	(2)	(18)	(2)	-	(1)	-	-	-	(1)	
1792-LA	(364)	-	-	-	-	-	-	-	-	-	-	-	-	-
1797-AL	(7)	-	-	-	-	-	-	-	-	-	-	-	-	-
1802-KY 1804-AR	(24)	-	-	-	-	-	-	-	-	-	-	-	_	-
1805-OH	(56)	-	-	-	-	-	-	-	-	-	-	-	-	-
1005 011	(4,822)	(1)	(2)	(1)	(2)	(18)	(2)	-	(1)	-	-	-	(1)	
	(1,022)	(-)	(-)	(-)	(-)	(20)	(-)		(-)				(-)	(=0)
Sandy	_													
4085-NY	(18,515)	(5)	(6)	(32)	(1)	- (2)	(7)	(1)	(18)	(85)	(19)	(32)	(122)	(328)
4086-NJ	(3,447)	(101)	(113)	(45)	-	(2)	(8)	(4)	(2)	(54)	(1)	(5)	(25)	
4087-CT 4089-RI	(123) (19)	-	-	-	-	-	-	-	-	_	-		-	-
4090-DE	(8)			-		_	-	_	_	-	_	-	-	-
4091-MD	(48)	_	_	_	_	_	_	_	_	_	_	_	_	_
4092-VA	(14)	-	-	_	-	_	-	_	_	-	-	-	_	-
4093-WV	(23)	-	-	-	-	-	-	-	-	-	-	-	-	-
4095-NH	(3)	-	-	-	-	-	-	-	-	-	-	-	-	-
4096-DC	(3)	-	-	-	-	-	-	-	-	-	-	-	-	-
4097- MA	(18)	-	-	-	-	-	-	-	-	-	-	-	(2)	
4098-OH	(24)	-	-	-	-	-	-	-	-	-	-	-	-	-
4099-PA	(17) (22,262)	(106)	(119)	(77)	(1)	(2)	(15)	(5)	(20)	(139)	(20)	(37)	(149)	(690)
	(22,202)	(100)	(11)	()	(1)	(-)	(10)	(0)	(20)	(10))	(20)	(01)	(1.5)	(0,0)
WV Floods 4273														
4273-WV	(638)	-	-	-	(1)	(1)	(1)	(3)	(1)	-	-	-	(1)	(8)
	(638)	-	-	-	(1)	(1)	(1)	(3)	(1)	-	-	-	(1)	(8)
LA Floods 4277														
4277-LA	(2,759)	(2)	-	(2)	(1)	(2)	(8)	-	(1)				(1)	(17)
72//-LA	(2,759)	(2)	-	(2)	(1)	(2)	(8)	<u> </u>	(1)	-			(1)	
	(2,.37)	(2)		(-)	(-)	(-)	(0)		(-)				(1)	(-7)
Matthew	_													
4283-FL	(500)	(4)	(2)	(5)	-	-	(5)	-	-	-	-	-	(8)	(24)
4284-GA	(150)	-	-	-	-	-	-	-	-	-	-	-	-	-
4285-NC	(685)	-	-	(1)	-	-	-	-	(3)	-	-	-	(1)	
4286-SC 4291-VA	(400) (41)	-	-	(8)	-	-	-	-	-	-	-	-	-	(8)
4271-VA	(1,776)	(4)	(2)	(14)	-	-	(5)	-	(3)	-	-	-	(9)	
	(1,770)	(.)	(-)	(1.)			(0)		(0)				(2)	(0.7)
CA Winter Storms	_													
4308-CA	(994)	(1)	-	-	-	(42)	-	-	(16)	(2)	-	-	(1)	(62)
	(994)	(1)	-	-	-	(42)	-	-	(16)	(2)	-	-	(1)	(62)
Harvey														
Harvey 4332-TX	(8,191)	(23)	(9)	(2)	(3)	(11)	(32)	(15)	(11)	(4)	(3)	(2)	(1)	(116)
4345-LA	(13)	(23)	-	- (2)	-	-	-	-	-	- (*)	-	-	- (1)	-
	(8,204)	(23)	(9)	(2)	(3)	(11)	(32)	(15)	(11)	(4)	(3)	(2)	(1)	
Irma	_													
4335-VI	(330)	-	-	-	-	•	(1)		-	-	-	•	-	(1)
4336-PR	(81)	-	-	-	-	-	-	-	-	-	-	-	-	-

	Cumulative													
	Obligations Through FY													
	2024	October	November	December	January	February	March	April	May	June	July	August	September	FY 2025 Total
Event/DR 4337-FL	(5,210)	Actual (19)	Actual (2)	Actual (2)	Actual (8)	Estimated (4)	Estimated (1)	Estimated (4)	Estimated (9)	Estimated (7)	Estimated (15)	Estimated (22)	Estimated (24)	(117)
4338-GA	(198)	-	-	- (2)	-	- (.)	- (1)	- (.)	-	(2)	(2)	-	-	(4)
4341-FL	(3)	-	-	-	-	-	-	-	-	-	-	-	-	-
4346-SC	(46) (5,868)	(19)	(2)	(2)	(8)	(4)	(2)	(4)	(9)	(9)	(17)	(22)	(24)	(122)
Maria														
4339-PR	(44,420)	(268)	(218)	(195)	(308)	(167)	(203)	(121)	(279)	(260)	(197)	(95)	(390)	(2,701)
4340-VI	(12,991)	(3,381)	(10)	(600)	(5,305)	(295)	(17)	(10)	(13)	(8)	(4)	(24)	(604)	
	(57,411)	(3,649)	(228)	(795)	(5,613)	(462)	(220)	(131)	(292)	(268)	(201)	(119)	(994)	(12,972)
CA Wildfires 2017	_													
4344-CA	(1,438) (1,438)	(14) (14)	-	(1) (1)	(1) (1)	(5) (5)	(47) (47)	(1) (1)	(7) (7)	(8) (8)	-	-	2 2	
	(1,436)	(14)	-	(1)	(1)	(3)	(47)	(1)	(1)	(6)	-	-	2	(02)
Florence 4393-NC	(1.522)	(1)	(5)	(1)	-	(2)				(10)				(10)
4394-SC	(1,522) (250)	(1)	(5) (1)	(1)	(1)	(2)	-	(1)	-	(10) (1)	-	-	(2)	(19) (6)
4401-VA	(47)	-	-	-	-	-	-	-	-	-	-	-	-	-
	(1,819)	(1)	(6)	(1)	(1)	(2)	-	(1)	-	(11)	-	-	(2)	(25)
Michael	_													
4399-FL 4400-GA	(3,112)	(7)	(4) (10)	(1) (1)	(4)	(145)	(3)	(12)	(9)	(10)	(8)	(12)	(23)	
4400-GA 4406-AL	(21)	-	(10)	- (1)	(2)	-	-	(1)	-	-	(1)	-	-	(15)
4411-VA	(47)	-	-	-	-	-	-	(1)	-	(1)	(1)	(2)	(3)	(8)
4412 -NC	(24)	- (7)	(14)	(2)	- (6)	(145)	- (2)	- (14)	- (0)	(11)	- (10)	(14)	(26)	(261)
	(3,303)	(1)	(14)	(2)	(6)	(143)	(3)	(14)	(9)	(11)	(10)	(14)	(20)	(201)
Nebraska Winter Storm 2019 4420-NE	(702)	-	(3)	(32)	-		(1)	(1)					(4)	(41)
4420-NE	(702)	-	(3)	(32)	-	-	(1)	(1) (1)	-	-	-	-	(4)	
V														
<b>Yutu</b> 4404-NMI	(860)	(1)		-	(1)	-	(3)	(1)	-	-	(1)	-	(2)	(9)
	(860)	(1)	-	-	(1)	-	(3)	(1)	-	-	(1)	-	(2)	(9)
CA Wildfires 2018														
4407-CA	(1,877)	(56)	(19)	(1)	(6)	(704)	(19)	(18)	-	(6)	(12)	(2)	(9)	
	(1,877)	(56)	(19)	(1)	(6)	(704)	(19)	(18)	-	(6)	(12)	(2)	(9)	(852)
PR Earthquakes 4473	_													
4473-PR	(1,267) (1,267)	(5) (5)	(3) (3)	(4) (4)	(10) (10)	(22) (22)	(22) (22)	(41) (41)	(8) (8)	(9) (9)	(18) (18)	(39) (39)	(34) (34)	(215) (215)
	(1,207)	(3)	(3)	(4)	(10)	(22)	(22)	(41)	(0)	()	(10)	(5)	(04)	(213)
COVID-19 4480-NY	(20,794)	(510)	(60)	(28)	(1,045)	(247)	(183)	(39)	(102)	(215)	(1,059)	(446)	(55)	(3,989)
4481-WA	(3,503)	(30)	(37)	(4)	(1,043)	(10)	(14)	(20)	(88)	(153)	(89)	(43)	(6)	
4482-CA	(18,948)	(1,283)	(361)	(711)	(1,137)	(839)	(249)	(141)	(51)	(62)	(88)	(74)	(41)	(5,037)
4483-IA 4484-LA	(608)	(2) (2)	(32) (2)	(16) (2)	(5) (8)	(58)	(83) (32)	(31)	(3) (77)	(11) (10)	(2)	- (7)	(6)	(218) (171)
4485-TX	(18,525)	(58)	(90)	(70)	(21)	(26)	(96)	(71)	(64)	(44)	(60)	(13)	(14)	(627)
4486-FL	(4,814)	(658)	(106)	(134)	(255)	(156)	(73)	(144)	(73)	(222)	(302)	(209)	(64)	(2,396)
4487-NC 4488-NJ	(2,862) (4,956)	(4) (120)	(78) (34)	(33)	- (48)	(54) (4)	(5) (26)	(3) (27)	(5) (131)	(54) (129)	(77) (8)	(40) (1)	(50)	
4489-IL	(3,773)	(9)	(18)	(7)	(48)	(66)	(11)	(80)	(61)	(28)	(20)	-	-	(348)
4490-MO	(1,231)	(14)	(12)	(7)	(18)	(199)	(19)	(4)	(1)	(85)	(1)	(1)	(2)	
4491-MD 4492-SC	(3,075) (1,043)	(30) (28)	(50) (1)	(6) (16)	(65) (13)	(11) (24)	(11) (1)	(13) (4)	(28) (6)	(15) (145)	(87) (8)	(62) (8)	(282)	
4493-PR	(607)	-	(2)	-	(1)	(6)	-	-	(1)	-	-	-	(4)	(14)
4494-MI 4495-GU	(2,956) (141)	(110)	(28)	(17)	(319)	(108)	(33)	(100)	(5)	(1)	(18)	(15)	-	(754)
4496-MA	(4,501)	(38)	(49)	(19)	(172)	(57)	(518)	(4)	(18)	(2)	(2)	(2)	(1)	(4) (883)
4497-KY	(521)	- '	- ′	(1)	-	(33)	(1)	(2)	(16)	(3)	(53)	(29)	(27)	

	Cumulative Obligations Through FY 2024	October	November	December	January	February	March	Amril	May	June	July	A	September	FY 2025 Total
Event/DR	2024	Actual	Actual	Actual	Actual	Estimated	Estimated	April Estimated	Estimated	Estimated	Estimated	August Estimated	Estimated	F 1 2025 Total
4498-CO	(2,661)	-	(3)	(1)	(3)	(5)	(1)	(18)	(4)	(27)	(1)	(4)	(2)	(69)
4499-OR	(2,125)	(123)	(39)	(60)	(63)	(11)	(79)	(22)	(2)	- ′	(1)	(4)	(34)	
4500-CT	(1,465)	(15)	(1)	(1)	-	(3)	(1)	(1)	(1)	(1)	(1)	(1)	-	(26)
4501-GA	(1,833)	(4)	(8)	(2)	(4)	(18)	(7)	(68)	(30)	(2)	(132)	(21)	(132)	
4502-DC	(1,213)	(19)	-	(10)	(1)	(2)	(8)	(5)	(1)	(3)	- (2)	- (4)	(15)	
4503-AL 4504-KS	(436) (672)	(5) (3)	(4)	(1) (41)	(5) (14)	(2) (1)	(1)	(6) (1)	(3)	-	(2)	(4)	(2)	(28) (67)
4505-RI	(1,104)	(7)	(16)	-	(1)	- (1)	- (1)	- (1)	_	_	_	(1)	(1)	
4506-PA	(3,649)	(297)	(8)	(3)	(3)	(34)	(14)	(18)	(58)	(61)	(40)	(38)	(63)	
4507-OH	(1,982)	(11)	(3)	(1)	(19)	(3)	(82)	(68)	(17)	(418)	(175)	- 1	<u>-</u> ´	(797)
4508-MT	(170)	-	-	-	(1)	-	(4)	(2)	-	-	-	-	-	(7)
4509-ND	(304)	-	-	- (1)	- (1)	(19)	(11)	- (1)	- (1)	- (1)	- (1)	- (1)	(1)	
4510-HI 4511-MP	(759) (143)	(9)	-	(1)	(1) (2)	(1)	(1)	(1)	(1) (2)	(1)	(1)	(1)	(3)	
4512-VA	(1,724)	(28)	(30)	-	(6)	(2)	(17)	(44)	(97)	(6)	(4)	(37)	(18)	
4513-VI	(203)	-	-	_	-	-	-	-	-	-	- (.)	-	(1)	(1)
4514-TN	(1,179)	(3)	(14)	(3)	(9)	(25)	(17)	(16)	(1)	(3)	(1)	(10)	(21)	
4515-IN	(843)	(1)	-	(13)	(11)	(14)	(14)	(2)	(8)	-	(6)	(80)		(149)
4516-NH	(499)	(3)	-	(1)	- (1)	-	(1)	-	-	- (17)	(1)	- (2)	(1)	
4517-WV 4518-AR	(427) (418)	(2)	(2)	-	(1)	-	(6)	(37)	-	(17) (1)	-	(3)	(21)	(44) (46)
4520-WI	(1,297)	(1)	(2)	(2)	(4)	(10)	(6)	(16)	(2)	(13)	(43)	-	(1)	
4521-NE	(389)	(1)	(5)	(2)	- (.)	-	(9)	-	-	-	(4)	-	(7)	
4522-ME	(525)	(4)	(5)	- ` ′	(26)	(51)	(67)	(2)	-	-	-`´	-	(1)	(156)
4523-NV	(687)	-	-	(15)	(1)	(1)	(7)	-	-	-	-	-	(1)	
4524-AZ	(1,479)	(464)	(4)	(21)	(6)	(142)	(4)	(16)	(8)	(16)	-	(1)	(4)	(686)
4525-UT	(596)	(9)	-	-	-	(2)	- (1)	(2)	-	(1)	-	-	(1)	(15)
4526-DE 4527-SD	(382) (70)	(3)	-	-	-	-	(1)	(4)	-	-	-	-	(20) (1)	(28) (1)
4528-MS	(785)	(14)	-	(1)	-	(1)	-	(5)	(158)	(5)	-	(1)	(8)	(193)
4529-NM	(662)	(128)	(2)	(6)	(4)	(6)	-	(35)	-	-	-	-	-	(181)
4530-OK	(462)	(12)	(1)	(28)	(1)	(17)	(9)	(53)	(13)	(35)	(59)	(27)	-	(255)
4531-MN	(1,141)	(6)		(2)	-	(29)	(32)	-	-	(6)	(4)	-	-	(79)
4532-VT	(602)	(7)	(1)	-	-	-	- (1)	- (1)	-	-	-	- (1)	-	(8)
4533-AK 4534-ID	(577) (301)	(1)	(1)	(4)	-	-	(1) (21)	(1)	-	-	(5)	(1) (4)	(2)	(4) (37)
4535-WY	(97)	_	- (1)	- (4)		_	(21)	-	_	-	- (3)	-	- (2)	-
4537-AS	(25)	-	(1)	-	-	-	(2)	-	-	-	-	-	-	(3)
4545-FL	(2)	-	-	-	-	-	-	-	-	-	-	-	-	-
4582-AZ	(12)	-	-	-	(5)	(1)	-	-	-	-	-	-	-	(6)
4591-TR	(2) (130,148)	(4,076)	(1,108)	(1,290)	(3,347)	(2,299)	(1,774)	(1,126)	(1,136)	(1,795)	(2,354)	(1,191)	(969)	(22,465)
	(130,140)	(4,070)	(1,100)	(1,270)	(3,347)	(2,2)))	(1,774)	(1,120)	(1,130)	(1,773)	(2,554)	(1,171)	(505)	(22,403)
CA Wildfires 2020	_													
4558-CA	(641)	(2)	(6)	(1)	(2)	(5)	(22)	-	(5)	(78)	-	(2)	-	(123)
	(641)	(2)	(6)	(1)	(2)	(5)	(22)	-	(5)	(78)	-	(2)	-	(123)
Laura														
4559-LA	(4,030)	(147)	(53)	(53)	(28)	(36)	(79)	(19)	(33)	(36)	(28)	(26)	(12)	(550)
4572-TX	(80)	(3)	(1)	-	-	-	(1)	(1)	-	-	-	-	-	(6)
	(4,110)	(150)	(54)	(53)	(28)	(36)	(80)	(20)	(33)	(36)	(28)	(26)	(12)	(556)
Oregon Wildfires 2020														
4562-OR	(851)	(7)	(9)	-	(33)	(6)	(11)	(14)	(16)	(19)	-	(10)	(3)	(128)
	(851)	(7)	(9)	-	(33)	(6)	(11)	(14)	(16)	(19)	-	(10)	(3)	
Ide														
<b>Ida</b> 4611-LA	(6,375)	(99)	(53)	(105)	(114)	(171)	(85)	(10)	(158)	(110)	(9)	(28)	(17)	(959)
4614-NJ	(683)	(6)	(2)	(7)	(2)	(1/1)	(39)	(5)	(5)	(110)	(3)	(1)	(17)	
4615-NY	(556)	(5)	(4)	(51)	(17)	(21)	(3)	(50)	(44)	(64)	(93)	(165)	(47)	
4618-PA	(346)	(5)	(5)	(1)	-	-	(12)	(1)	(1)	(13)	-	(8)	(3)	(49)
4626-MS	(52)	-	-	-	-	(3)	(1)	-	(2)	-	-	-	- "	(6)
4627-DE	(7)	(1)	-	-	-	-	- (2)	- (5)	-	-	-	-	-	(1)
4629-CT	(22)	(1)	-	-	(3)	-	(3)	(5)	-	-	-	-	-	(12)

	Cumulative Obligations													
Event/DR	Through FY 2024	October Actual	November Actual	December Actual	January Actual	February Estimated	March Estimated	April Estimated	May Estimated	June Estimated	July Estimated	August Estimated	September Estimated	FY 2025 Total
Event/DK	(8,041)	(117)	(64)	(164)	(136)	(195)	(143)	(71)	(210)	(199)	(105)	(202)	(68)	(1,674)
Fiona 4671-PR	(3,501)	(145)	(59)	(47)	(32)	(88)	(98)	(78)	(90)	(86)	(64)	(65)	(87)	(939)
40/1-FK	(3,501)	(145)	(59)	(47)	(32)	(88)	(98)	(78)	(90)	(86)	(64)	(65)	(87)	(939)
		Ì	Ì	• •	, í	•	· ·	, ,	•	•		· ·	ì	•
Ian 4673-FL	(5.004)	(00)	(42)	(21)	(49)	(70)	(111)	(95)	(76)	(9.4)	(121)	(120)	(222)	(1.222)
4675-TR	(5,094)	(96)	(43)	(31)	(48)	(79)	(111)	(85)	(76)	(84)	(121)	(136)	(322)	(1,232)
4677-SC	(32)	(1)	-	-	(1)	(1)	(1)	(1)	(2)	-	-	-	(2)	(9)
	(5,129)	(97)	(43)	(31)	(49)	(80)	(112)	(86)	(78)	(84)	(121)	(136)	(324)	(1,241)
Hawaii Wildfires														
4724-HI	(2,613)	(53)	(76)	(20)	(72)	(70)	(46)	(20)	(24)	(21)	(14)	(33)	(144)	(593)
	(2,613)	(53)	(76)	(20)	(72)	(70)	(46)	(20)	(24)	(21)	(14)	(33)	(144)	(593)
Idalia														
4734-FL	(644)	(19)	(18)	(3)	(9)	(11)	(11)	(20)	(7)	(24)	(18)	(4)	(202)	(346)
4738-GA	(69)	(4)	(9)	(1)	(7)	-	-	(5)	(1)	-	(1)	-	`-	(28)
	(713)	(23)	(27)	(4)	(16)	(11)	(11)	(25)	(8)	(24)	(19)	(4)	(202)	(374)
Kentucky Floods 2022														
4663-KY	(748) (748)	(10) (10)	(3) (3)	(2) (2)	(41) (41)	(16) (16)	(13) (13)	(100) (100)	(5) (5)	(4) (4)	(18) (18)	(1) (1)	(28) (28)	(241) (241)
	(748)	(10)	(3)	(2)	(41)	(10)	(13)	(100)	(3)	(4)	(10)	(1)	(28)	(241)
Texas Floods	_													
4776-OK 4781-TX	(42) (639)	(11)	(6)	(3)	(4)	(1)	(2)	(2)	- (11)	- (82)	-	(1)	(1)	(31)
4/81-1X	(681)	(25) (36)	(31) (37)	(28) (31)	(13) (17)	(10) (11)	(18) (20)	(26) (28)	(11) (11)	(82) (82)	(16) (16)	(4) (5)	(16) (17)	(280) (311)
			` /	. ,	,	` /	` ′	. ,	,	` /	` ′		,	, ,
Beryl 4700 TV	(1.071)	(28)	(54)	(27)	(20)	(10)	(0)	(42)	(5)	(0)	(10)	(6)	(50)	(222)
4798-TX	(1,071) (1,071)	(38) (38)	(54) (54)	(27) (27)	(39) (39)	(18) (18)	(9) (9)	(42) (42)	(5) (5)	(9) (9)	(16) (16)	(6) (6)	(59) ( <b>59</b> )	(322) (322)
	( )- /	()	(- /	( )	()	( )	( )	( )	(-)	( )			(==)	( )
Helene 4827-NC	(79)	(2,329)	(353)	(109)	(04)	(139)	(631)	(465)	(586)	(486)	(520)	(551)	(600)	(6,863)
4828-FL	(13)	(1,169)	(133)	(131)	(94) (249)	(153)	(257)	(107)	(697)	(62)	(126)	(41)	(186)	(3,311)
4829-SC	(2)	(675)	200	(58)	(49)	(40)	(48)	(20)	(19)	(28)	(19)	(24)	(142)	(922)
4830-GA	-	(542)	(96)	(216)	(166)	(152)	(128)	(40)	(30)	(33)	(26)	(29)	(18)	(1,476)
4831-VA 4832-TN		(112) (86)	(38) (84)	(7) (5)	(4) (54)	(2) (105)	(2) (70)	(13) (84)	(31) (33)	(34) (22)	(22) (7)	(7) (10)	(23) (21)	(295) (581)
1032 111	(94)	(4,913)	(504)	(526)	(616)	(591)	(1,136)	(729)	(1,396)	(665)	(720)	(662)	(990)	(13,448)
Milton 4834-FL		(1,953)	(425)	(263)	(78)	(213)	(129)	(43)	(433)	(164)	(160)	(225)	(476)	(4,562)
1051111		(1,953)	(425)	(263)	(78)	(213)	(129)	(43)	(433)	(164)	(160)	(225)	(476)	(4,562)
CA WILDEIDES 2025														
CA WILDFIRES 2025 4856-CA		-			(1,271)	-			-	_	_	_	_	(1,271)
	-	-	-	-	(1,271)	-	-	-	-	-	-	-	-	(1,271)
TOTAL	\$ (325,265)	\$ (15,516)	\$ (2,888)	\$ (3,394)	§ (11,433)	\$ (5,060)	(3,990)	\$ (2,619)	\$ (3,828)	\$ (3,737)	\$ (3,917)	\$ (2,804)	\$ (4,659)	\$ (63,845)

Hurricanes Sandy, Harvey, Irma and Maria, COVID-19, and Disasters Declared Since August 1, 2017 FY 2025 Actuals/Estimated as of January 31, 2025 (\$ in millions)

			(\$ in millions)	'				
CANNA	Cumulative Obligations Through FY 2024 (1)	Actual 1st Qtr	Actual/Estimated 2nd Qtr		Estimated 3rd Qtr	Estimated 4th Qtr	FY 2025 Totals	Totals Through FY 2025
SANDY			•					
Public Assistance	\$ 17,027	\$ 292	\$ 8	\$	155	\$ 191	\$ 646	
Individual Assistance	1,600		-		-	<del>-</del>	-	1,600
Mitigation	1,712	:	2		8	7	22	1,734
Operations Administrative	318 1,605	:	- 8		- 1	8	22	318 1,627
Total	\$ 22,262	\$ 302	\$ 18	\$	164	\$ 206	\$ 690	\$ 22,952
HARVEY	Cumulative Obligations Through FY 2024 (1)	Actual 1st Qtr	Actual/Estimated 2nd Qtr		Estimated 3rd Qtr	Estimated 4th Qtr	FY 2025 Totals	Totals Through FY 2025
Public Assistance	\$ 2,815	\$ 1:	\$ 18	\$	19	\$ 2	\$ 50	\$ 2,865
Individual Assistance	2,926		-		-	-	-	2,926
Mitigation	461	20	22		8	1	51	512
Operations	185		-		-	-	-	185
Administrative	1,817		6		3	3	15	1,832
Total	\$ 8,204	\$ 34	<b>\$</b> 46	s	30	\$ 6	\$ 116	\$ 8,320
	3, 1		-					-,-
IRMA	Cumulative Obligations Through FY 2024 (1)	Actual 1st Qtr	Actual/Estimated 2nd Qtr		Estimated 3rd Qtr	Estimated 4th Qtr	FY 2025 Totals	Totals Through FY 2025
Public Assistance	\$ 2,688	\$	\$ 1	\$	9	\$ 20	\$ 33	\$ 2,721
Individual Assistance	1,305		-		-	-	-	1,305
Mitigation	425	17	9		12	42	80	505
Operations	253		-		-	-	-	253
Administrative	1,197	3	4		1	1	9	1,206
Total	\$ 5,868	s 2:	<b>S</b> 14	s	22	\$ 63	s 122	\$ 5,990
MARIA	Cumulative Obligations Through FY 2024 (1)	Actual 1st Qtr	Actual/Estimated 2nd Qtr		Estimated 3rd Qtr	Estimated 4th Qtr	FY 2025 Totals	Totals Through FY 2025
Public Assistance	\$ 45,789	\$ 4,598	\$ 6,143	\$	540	\$ 1,215	\$ 12,496	
Individual Assistance	2,428		-		-	-	-	2,428
Mitigation	615	4-	116	•	111	53	324	939
Operations	4,336		-		-	-	-	4,336
Administrative	4,243	30	36	5	40	46	152	4,395
Total	\$ 57,411	\$ 4,672	\$ 6,295	\$	691	\$ 1,314	\$ 12,972	\$ 70,383
COVID-19	Cumulative Obligations Through FY 2024 (1)	Actual 1st Qtr	Actual/Estimated 2nd Qtr		Estimated 3rd Qtr	Estimated 4th Qtr	FY 2025 Totals	Totals Through FY 2025
Public Assistance	\$ 81,123	\$ 6,622	\$ 7,068	S	3,799	\$ 4,293	\$ 21,782	\$ 102,905
Individual Assistance								
	40,154	19	11		9	6	45	
Mitigation	40,154 890	(220	11 263		9 200		410	1,300
Operations	40,154 890 6,069	(220	11 263 19		200	6 167 -	410 26	1,300 6,095
	40,154 890 6,069 1,912	(220 46	11 263 19 59		200 - 49	6 167 - 48	410 26 202	2,114
Operations	40,154 890 6,069	(220 46	11 263 19 59		200	6 167 - 48	410 26 202	1,300 6,095 2,114
Operations Administrative Total	40,154 890 6,069 1,912	(220 46	11 263 19 59		200 - 49	6 167 - 48	410 26 202	1,300 6,095 2,114
Operations Administrative Total  Disasters Declared Since 8/1/2017 (2)	40,154 890 6,069 1,912 \$ 130,148 Cumulative Obligations Through FY 2024(1)	\$ 6,474	11 263 19 59 \$ 7,420  Actual/Estimated 2nd Qtr	\$	200 - 49 4,057 Estimated 3rd Qtr	6 167 - 48 \$ 4,514  Estimated 4th Qtr	\$ 22,465  FY 2025 Totals	1,300 6,095 2,114 \$ 152,615  Totals Through FY 2025
Operations Administrative  Total  Disasters Declared Since 8/1/2017 (2) Public Assistance	40,154 890 6,069 1,912 \$ 130,148  Cumulative Obligations Through FY 2024(1) \$ 160,909	\$ 6,474  Actual 1st Qtr	11 263 19 59 \$ 7,420  Actual/Estimated 2nd Qtr \$ 15,674	<b>s</b>	200 - 49 4,057 Estimated 3rd Qtr	6 167 - 48 \$ 4,514 Estimated 4th Qtr	\$ 22,465  FY 2025 Totals  \$ 50,864	1,300 6,095 2,114  \$ 152,615  Totals Through FY 2025  \$ 211,775
Operations Administrative  Total  Disasters Declared Since 8/1/2017 (2) Public Assistance Individual Assistance	40,154 890 6,069 1,912 \$ 130,148  Cumulative Obligations Through FY 2024(1) \$ 160,909 58,734	19 (220 ) 44 (44 ) 44 (47 ) 44 (47 ) 44 (47 ) 45 (	11 263 19 59 \$ 7,420  Actual/Estimated 2nd Qtr  \$ 15,674 1,337	s	200 - 49 4,057 Estimated 3rd Qtr 9,637 297	6 167 - 48  \$ 4,514  Estimated 4th Qtr  \$ 10,859	410 26 202  \$ 22,465  FY 2025 Totals  \$ 50,864 5,617	1,300 6,095 2,114  \$ 152,613  Totals Through FY 2025  \$ 211,773 64,351
Operations Administrative  Total  Disasters Declared Since 8/1/2017 (2) Public Assistance Individual Assistance Mitigation	40,154 890 6,069 1,912 \$ 130,148  Cumulative Obligations Through FY 2024(1) \$ 160,909 58,734 4,295	19 (220 ) 44 (44 ) 44 (45 ) 44 (47 ) 44 (47 ) 45 (	11 263 19 59 \$ 7,420  Actual/Estimated 2nd Qtr  \$ 15,674 1,337 1,019	s	200 	6 6 167 - 48  \$ 4,514  Estimated 4th Qtr  \$ 10,859 156 471	\$ 22,465 FY 2025 Totals \$ 50,864 5,617 2,690	1,300 6,095 2,114  \$ 152,613  Totals Through FY 2025  \$ 211,773 64,351 6,985
Operations Administrative  Total  Disasters Declared Since 8/1/2017 (2) Public Assistance Individual Assistance	40,154 890 6,069 1,912 \$ 130,148  Cumulative Obligations Through FY 2024(1) \$ 160,909 58,734	\$ 6,47-  Actual 1st Qtr  \$ 14,69- 3,82' 58- 1,606	11 263 19 59 \$ 7,420  Actual/Estimated 2nd Qtr  \$ 15,674 1,337 1,019 1,084	s s	200 - 49 4,057 Estimated 3rd Qtr 9,637 297	6 167 - 48  \$ 4,514  Estimated 4th Qtr  \$ 10,859	410 26 202  \$ 22,465  FY 2025 Totals  \$ 50,864 5,617	1,300 6,095 2,114  \$ 152,613  Totals Through FY 2025  \$ 211,773 64,351 6,985 18,150

<sup>(1)</sup> Adjusted for recoveries that occur in FY 2025 against prior-year obligations. (2) Per section 1224 of DRRA (P.L. 115-254).

259,205 \$

Total

20,055 \$

11,424 \$

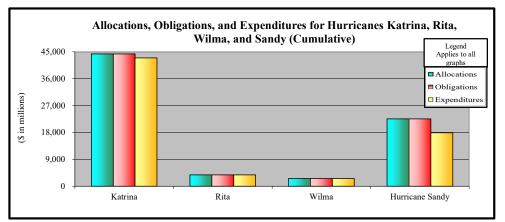
22,915 \$

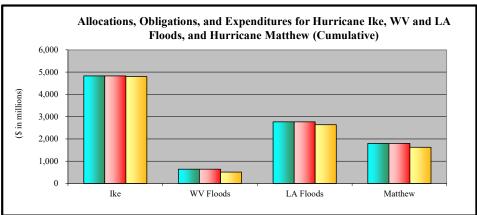
66,585 \$

325,790

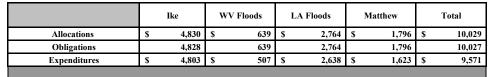
12,191 \$

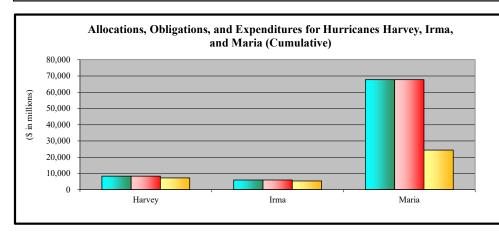
as of January 31, 2025

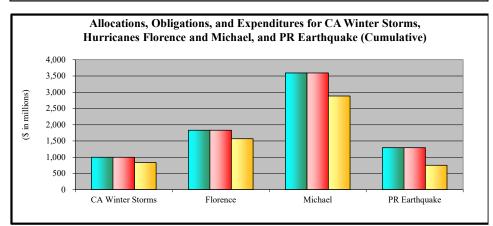




	Katrina	Rita	Wilma	Huri	ricane Sandy	Total
Allocations	\$ 44,329	\$ 3,793	\$ 2,565	\$	22,565	\$ 73,252
Obligations	44,328	3,793	2,565		22,565	73,251
Expenditures	\$ 42,981	\$ 3,777	\$ 2,565	\$	17,896	\$ 67,219



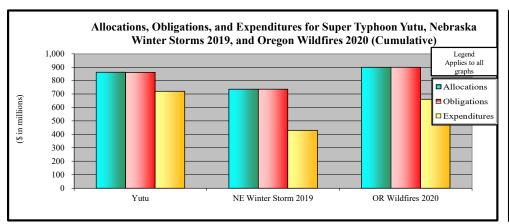


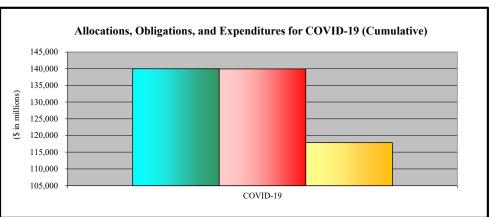


	Harvey	Irma	Maria	Total
Allocations	\$ 8,241	\$ 5,899	\$ 67,707	\$ 81,847
Obligations	8,241	5,899	67,696	81,836
Expenditures	\$ 7,222	\$ 5,302	\$ 24,300	\$ 36,824

	CA '	Winter Storm	Florence	Michael	PR	Earthquake	Total
Allocations	\$	995	\$ 1,828	\$ 3,592	\$	1,290	\$ 7,705
Obligations		995	1,828	3,592		1,289	7,704
Expenditures	\$	832	\$ 1,569	\$ 2,885	\$	748	\$ 6,034

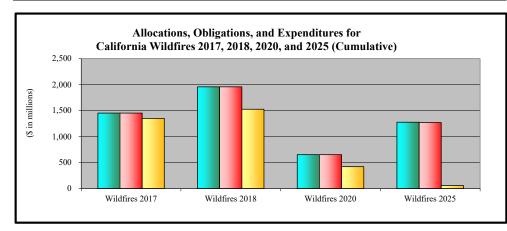
Source of financial information is IFMIS. Total obligations include prior-year deobligations. as of January 31, 2025

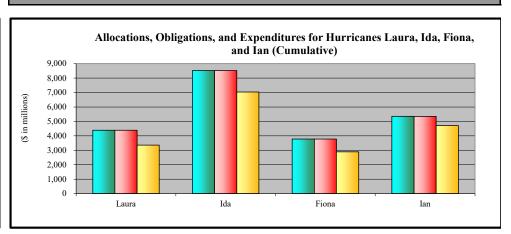




	Yutu NE Winter Storm OR Wi 2019 202						Total
Allocations	\$	863	\$	737	\$	900	\$ 1,637
Obligations		862		737		900	1,637
Expenditures	\$	721	\$	431	\$	662	\$ 1,093

	COVID-19	Total
Allocations	\$ 139,989	\$ 139,989
Obligations	139,969	139,969
Expenditures	\$ 117,871	\$ 117,871





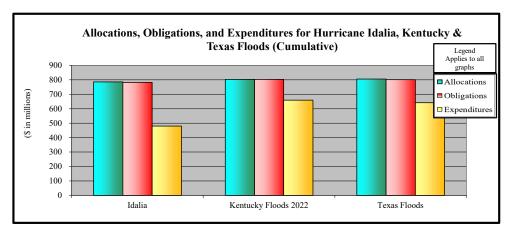
	Wild	lfires 2017	Wi	ldfires 2018	Wi	ildfires 2020	Wi	ldfires 2025	Total
Allocations	\$	1,454	\$	1,959	\$	652	\$	1,279	\$ 5,344
Obligations		1,454		1,959		652		1,271	5,336
Expenditures	\$	1,352	\$	1,528	\$	422	\$	58	\$ 3,360
	•								

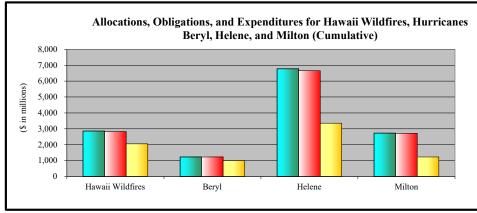
	Laura	Ida	Fiona	Ian	Total
Allocations	\$ 4,396	\$ 8,527	\$ 3,784	\$ 5,350	\$ 22,057
Obligations	4,395	8,522	3,784	5,349	22,050
Expenditures	\$ 3,356	\$ 7,036	\$ 2,891	\$ 4,711	\$ 17,994

Source of financial information is IFMIS.

Total obligations include prior-year deobligations.

as of January 31, 2025



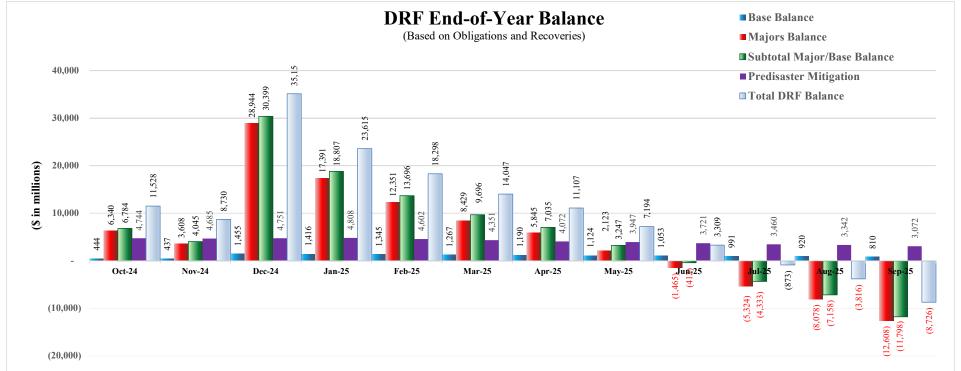


	Idalia	Ke	entucky Floods 2022	Γexas Floods	Total
Allocations	\$ 786	\$	804	\$ 806	\$ 2,396
Obligations	783		804	802	2,389
Expenditures	\$ 480	\$	660	\$ 642	\$ 1,782

	Hawaii	Wildfires	Beryl	Helene	Milton	Total		
Allocations	\$	2,860	\$ 1,232	\$ 6,776	\$ 2,735	\$	13,603	
Obligations		2,834	1,229	6,653	2,719		13,435	
Expenditures	\$	2,057	\$ 1,000	\$ 3,360	\$ 1,236	\$	7,653	

**APPENDIX E: Fund Exhaustion Date** 





DRF End-of-Month Balance	О	ct-24	No	ov-24	Ι	Dec-24	J	an-25	F	Feb-25	N	1ar-25	Α	Apr-25	M	ay-25	Jı	un-25	25 Jul-25		A	Aug-25		ep-25
Base Balance	\$	444	\$	437	\$	1,455	\$	1,416	\$	1,345	\$	1,267	\$	1,190	\$	1,124	\$	1,053	\$	991	\$	920	\$	810
Majors Balance		6,340		3,608		28,944		17,391		12,351		8,429		5,845		2,123		(1,465)		(5,324)		(8,078)	(	12,608)
Subtotal Major/Base Balance		6,784		4,045		30,399		18,807		13,696		9,696		7,035		3,247		(412)		(4,333)		(7,158)	(	11,798)
Predisaster Mitigation		4,744		4,685		4,751		4,808		4,602		4,351		4,072		3,947		3,721		3,460		3,342		3,072
Total DRF Balance	\$	11,528	\$	8,730	\$	35,150	\$	23,615	\$	18,298	\$	14,047	\$	11,107	\$	7,194	\$	3,309	\$	(873)	\$	(3,816)	\$	(8,726)

#### APPENDIX F: FY 2025 DRF Bridge Table

#### FY 2025 DRF Bridge Table

FEMA	FY 202	25 Total Actual a	and Estimated O	bligations (\$ in m	illions)	FY 2025 DRF Bridge Table Changes from Baseline	Month-to-Month Change		
Event	Baseline	Current Month as of Feb-25	Previous Month as of Jan-25	Change from Baseline	Change from Prior Month	Cause/Reason	Cause/Reason		
DRF Base Activities									
Emergencies	\$ 131	\$ 131	\$ 131	\$ -	s -	No adjustments at this time.	No adjustments at this time.		
Fire Management	182	182	182	-	-	No adjustments at this time.	No adjustments at this time.		
Surge	75	75	75	-	-	No adjustments at this time.	No adjustments at this time.		
Disaster Support & Other Activities Total DRS	476 444	495 463	495 463	19 19		\$19M increase for disaster facilities real property projects and lease recompetes.	No adjustments at this time.		
Other Activities	32	32	32						
Base Subtotal  DRF DR Activities	864	883	882	19					
Average Monthly Major DR Activity (Non-Cat.)	3,532	3,712	3,712	180	_	Increase for anticipated requirements above the historical average.	No adjustments at this time.		
Katrina Rita Wilma	53	60	59	7	1	Public Assistance: \$1M increase due to new cost version for a building project in 1603 LA. Hazard Mitigation: \$3M increase due to additional costs for schools and drainage projects in 1603 LA; \$1M increase due to additional management costs in 1607 LA. Administration: \$2M increase for additional technical assistance support in 1603 LA.	Public Assistance: \$1M increase due to new cost version for a building project in 1603 LA. Administration: \$1M increase for additional technical assistance support in 1603 LA. Other Activity: (\$1M).		
Ike	10	28	28	18	-	Public Assistance: \$18M increase primarily due to additional costs for ports and schools projects in 1791 TX.	No adjustments at this time.		
Sandy	614	690	625	76	65	Public Assistance: \$61M net increase primarily due to cost revisions for a roads and a pump station project in 4085 NY; \$13M increase in additional costs for a public building and a pump station project in 4086 NJ. Administration: \$2M net increase due to additional technical assistance support in 4085 NY and 4086 NJ.	Public Assistance: \$59M increase due to mitigation costs added to a pump well station project in 4085 Administration: \$5M net increase due to additional technical assistance support in 4085 NY and 4086 Other Activity: \$1M.		
WV Floods 4273	8	8	6	-	2	No adjustments at this time.	Activity in 4273 WV: Public Assistance: \$2M net increase primarily due to new cost version added for school protective measures project.		
LA Floods 4277	13	17	16	4	1	Activity in 4277 LA: Public Assistance: \$2M increase due to increased costs for a school protective measures project. Hazard Mitigation: \$1M increase due to budget modifications for a drainage project. Other Activity: \$1M.	Activity in 4277 LA: Other Activity: \$1M.		
Matthew	26	37	37	11	-	Public Assistance: (\$1M) decrease due to project closeout underruns in 4284 GA; \$3M increase primarily due to cost revisions on public buildings and roads projects in 4285 NC: Hazard Mitigation: \$8M increase due to award of a school district safe room project in 4286 SC. Other Activity: \$1M.	No adjustments at this time.		
CA Winter Storms	59	62	59	3	3	Activity in 4308 CA: Hazard Mitigation: \$4M net increase due to new costs versions for an earthquake brace and a slope stabilization project. Administration: (\$1M) decrease to align personnel cost estimates.	Activity in 4308 CA: Hazard Mitigation: \$4M net increase due to new costs versions for an earthquake brace and a slope stabilization project. Administration: (\$1M) decrease to align personnel cost estimate		
Harvey	121	116	115	(5)	1	Activity in 4332 TX: Hazard Mitigation: (\$6M) net decrease primarily due to phase two delayed on a stormwater detention projection. Other Activity: \$1M.	Activity in 4332 TX: Other Activity: \$1M.		
Irma	126	122	121	(4)	1	Public Assistance: (\$10M) net decrease primarily due to delays in debris and management cost projects in 4337 FL; (\$4M) decrease for management costs in 4338 GA. Hazard Mitigation: \$9M net increase primarily due to revised costs for utility, retrofit, generator, and drainage projects in 4337 FL. Administration: \$2M increase for a technical assistance contract in 4337 FL. Other Activity: (\$1M).	Hazard Mitigation: \$1M net increase due to cost revisions on retrofit and generator projects in 4337 FL.		
Maria	13,038	12,972	13,029	(66)	(57)	Public Assistance: (\$238M) net decrease primarily due technical adjustments and costs revised for insurance, and mitigation in 4339 PR; \$146M net increase primarily due to revised management costs and other cost revisions in 4340 VI. Hazard Mitigation: \$34M net increase due to budge changes and accelerated reviews for generator, retrofit and safe room projects in 4339 PR; \$60M increase due to budget modifications for retrofits and additional generator projects in 4340 VI. Administration: \$17M increase primarily due to revised personnel, technical assistance, and other facilities contract costs in 4339 PR and 4340 VI. Other Activity: (\$1M)	Public Assistance: (\$38M) net decrease primarily due to projects costs revised for insurance, scope changes, and mitigation in 4339 PR; (\$28M) net decrease primarily due to revised management costs estimates in 4340 VI. Hazard Mitigation: \$4M net increase due to budget changes and accelerated revie for generator, retrofit, and safe room projects in 4339 PR; \$4M net increase primarily due to phased bud costs reconciled for wind retrofit project in 4340 VI. Administration: \$2M net increase primarily for additional technical assistance support in 4340 VI. Other Activity: (\$1M).		
CA Wildfires 2017	78	82	78	4	4	Activity in 4344 CA: Hazard Mitigation: \$4M net increase due to a new backup project submitted for review and cost revised for a drainage project.	Activity in 4344 CA: Hazard Mitigation: \$4M net increase due to a backup project submitted for review and cost revised for a drainage project.		

P.	21	25	21	(0)	(O. B.P. 1. 1. (2001)
Florence	31	25	31	(6)	(6) Public Assistance: (S8M) decrease due to withdrawn projects and revised costs for utility projects in 4393 NC; (\$1M) net decrease due to two projects adjusted for actuals in 4394 SC. Hazard Mitigation: \$1M net increase due to a project scope change in 4393 NC; \$1M increase for management costs in 4394 SC. Other Activity: \$1M.
Michael	266	261	261	(5)	- Public Assistance: (\$1M) net decrease primarily due to revised costs for a building project in 4399 FL;  (\$10M) net decrease primarily due to a delayed management cost project in 4400 GA. Hazard Mitigation:  \$2M net increase primarily for a water backup and a drainage project in 4399 FL; \$1M net increase primarily due to accelerated project reviews in 4400 GA. Administration: \$3M net increase primarily due to revised technical assistance contract costs in 4399 FL.
Yutu 4404	9	9	9	-	- No adjustments at this time. No adjustments at this time.
CA Wildfires 2018	860	852	852	(8)	- Hazard Mitigation: (\$8M) net decrease primarily due to applicant reprioritized a project. No adjustments at this time.
Nebraska Winter Storm 2019	35	41	41	6	- Activity in 4420: Public Assistance: \$6M increase due to costs added for public utilities and management cost projects. Hazard Mitigation: (\$1M) decrease due to a acquisition project delayed. Other Activity: \$1M.
PR Earthquakes 4473	214	215	215	1	<ul> <li>Activity in 4473 PR: Public Assistance: \$1M increase primarily due to costs added for schools and public No adjustments at this time. buildings projects.</li> </ul>
COVID-19	21,758	22,465	21,678	707	Activity in COVID-19 Disasters: Public Assistance: \$771M net increase primarily due to revised cost estimates for vaccine testing, supplies, operations, PPE supplies, contract labor, and management costs. Individual Assistance: \$23M net increase for funeral assistance. Hazard Mitigation: (\$86M) net decrease primarily due to withdrawals, funding schedule changes, and project delays. Operations: \$27M net increase for funeral assistance. Hazard Mitigation: (\$53M) net decrease primarily due to withdrawals, funding schedule changes, and project delays. Operations: \$25M net increase primarily due to mission assigned medical billing reconciliations and technical funding adjustments. Administration: (\$53M) net decrease primarily due to mission assigned medical billing reconciliations. Administration: \$19M net decrease primarily due to mission assigned medical billing reconciliations. Administration: \$10M: increase primarily due to mission assigned medical billing reconciliations. Administration: \$10M: increase primarily due to mission assigned medical billing reconciliations. Administration: \$10M: increase primarily due to mission assigned medical billing reconciliations. Administration: \$10M: increase primarily due to mission assigned medical billing reconciliations. Administration: \$10M: increase primarily due to mission assigned medical billing reconciliations. Administration: \$10M: increase primarily due to mission assigned medical billing reconciliations. Administration: \$10M: increase primarily due to mission assigned medical billing reconciliations. Administration: \$10M: increase primarily due to mission assigned medical billing reconciliations. Administration: \$10M: increase primarily due to mission assigned medical billing reconciliations. Administration: \$10M: increase primarily due to mission assigned medical billing reconciliations. Administration: \$10M: increase primarily due to mission assigned medical billing reconciliations. Administration: \$10M: increase primarily due to mission assigned medical billin
CA Wildfires 2020	126	123	123	(3)	- Activity in 4558 CA: Public Assistance: (\$1M) decrease due to delays for a water system repairs project. No adjustments at this time.  Hazard Mitigation: (\$2M) decrease due to revised costs for a wildfire mitigation project.
Laura	533	556	532	23	Activity in 4559 LA: Public Assistance: \$25M net increase primarily due to revised costs and accelerated reviews on building projects. Individual Assistance: (\$4M) net decrease primarily due to mobile home deactivations. Hazard Mitigation: \$10M net increase primarily due to accelerated reviews and revised costs on generator projects. Administration: (\$5M) net decrease primarily due to revised travel, facilities, and technical assistance contracts estimates. Other Activity: \$1M.
Oregon Wildfires 2020	132	128	128	(4)	<ul> <li>Activity in 4562 OR: Public Assistance: (\$4M) net decrease primarily due to technical revisions to align         No adjustments at this time.</li> </ul>
Ida	1,472	1,674	1,658	202	Public Assistance: \$225M net increase primarily due to revised estimates for projects under review in 4611 LA; \$21M net increase primarily due to revised management and building projects concluding and utility projects in 4614 NJ; \$8M net increase primarily due to new cost versions in 4615 NY; (\$2M) decrease due to a withdrawn project in 4626 NS. Hazard Mitigation: \$12M net increase primarily for building and utility projects to 4611 LA; \$14M net increase primarily due to new cost versions in 4615 NY. Individual Assistance: \$7M net increase primarily due to new elevation and accelerated generator projects in 4611 LA; \$14M net increase primarily due to new elevation project in 4611 LA; \$14M net increase primarily due to new elevation project in 4611 LA; \$14M net increase primarily due to new elevation project in 4611 LA; \$14M net increase primarily due to new elevation project in 4611 LA; \$14M net increase primarily due to new elevation project in 4611 LA; \$14M net increase primarily due to new cost versions in 4611 LA. Paraid Mitigation (S12M) decrease primarily due to new cost versions in 4611 LA. Paraid Mitigation (S12M) decrease primarily due to new cost versions in 4611 LA. Paraid Mitigation (S12M) decrease primarily due to new elevation project in 4611 LA; \$14M net increase primarily due to new cost versions in 4611 LA. Paraid Mitigation (S12M) decrease primarily due to new cost versions in 4611 LA. Paraid Mitigation (S12M) decrease primarily due to new cost versions in 4611 LA. Paraid Mitigation (S12M) decrease primarily due to new cost versions in 4611 LA. Paraid Mitigation (S12M) decrease primarily due to new cost versions in 4611 LA. Paraid Mitigation (S12M) decrease primarily due to new cost versions in 4611 LA. Paraid Mitigation (S12M) decrease primarily due to new cost versions in 4611 LA. Paraid Mitigation (S12M) decrease primarily due to new cost versions in 4611 LA. Paraid Mitigation (S12M) decrease primarily due to new cost versions in 4611 LA. Paraid Mitigation (S12M) decrease primarily due to
Fiona	913	939	905	26	Activity in 4671 PR: Public Assistance: \$51M net increase primarily due to revised project cost estimates.  Hazard Mitigation (\$23M) net decrease primarily due to revised management cost estimates.  Administration (\$4M) net decrease primarily due to revised project cost estimates.  Public Assistance: \$34M net increase primarily due to several project cost estimates reviews. Administration: (\$1M) decrease to align personnel estimates. Other Activity: \$1M.
lan	1,433	1,241	1,360	(192)	(119) Public Assistance: (\$230M) net decrease primarily due to project withdrawals, revised estimates, and reviews delayed in 4673 FL. Individual Assistance: \$5M net increase primarily to restore a group housing site to original condition in 4673 FL. Agrard Mitigation \$25M net increase primarily due to accelerated project reviews in 4673 FL. Operations: \$7M increase for mission assignment billing reconciliations in 4673 FL. Administration: (\$1M) net decrease primarily due to accelerated project reviews in 4673 FL. Operations: \$7M increase for mission assignment billing reconciliations in 4673 FL. Other Activity: \$2M.  Public Assistance: (\$144M) net decrease primarily due to project withdraws, revised costs estimate project delays in 4673 FL. Individual Assistance: \$4M increase primarily due to project withdraws, revised costs estimate project delays in 4673 FL. Individual Assistance: \$4M increase primarily due to accelerated project sin 4673 FL. Operations: \$1M net increase primarily due to accelerated project sin 4673 FL. Operations: \$4M increase primarily due to accelerated project sin 4673 FL. Operations: \$4M increase primarily due to accelerated project sin 4673 FL. Operations: \$4M increase primarily due to accelerated project sin 4673 FL. Operations: \$4M increase primarily due to accelerated project sin 4673 FL. Operations: \$4M increase primarily for mission assignment billing reconciliations in 4673 FL. Other Activity: \$2M.
Hawaii Wildfires	622	593	596	(29)	(3) Activity in 4724 HI: Public Assistance: (\$31M) net decrease primarily due to projects withdrawals, revised costs, and cost share changes. Individual Assistance: (\$2M) net increase due to revised estimates for mobile homes. Operations: \$25M increase due to revised cost estimate and billing reconciliations for temporary housing mission assignment. Administration: (\$22M) decrease primarily due to revised personnel and security estimates. Other Activity: \$1M.
Idalia	395	374	377	(21)	(3) Public Assistance: (\$48M) net decrease primarily due to revised estimates and discontinued projects in 4734 FL; \$5M net increase primarily due to increased project costs in 4738 GA. Individual Assistance: \$1M net increase in disaster housing and other needs assistance in 4734 FL. Hazard Mitigation: \$5M net increase due to new projects added for 4734 FL. Administration: \$16M net increase due to new projects added for 4734 FL. Administration: \$8M net increase due to new projects added for 4734 FL. Administration: \$8M net increase due to new projects added for 4734 FL. Administration: \$8M net increase due to new projects added for 4734 FL. Administration: \$8M net increase due to new projects added for 4734 FL.

Kentucky Floods 2022		206	241	239	35	2 Activity in 4663 KY: Public Assistance: \$36M net increase primarily for revised building project costs and an accelerated non-congregate sheltering project. Other Activity: (\$1M).  Activity in 4663 KY: \$3M net increase primarily due to a building project costs estimates replaced with actuals. Other Activity: (\$1M).
Texas Floods		292	311	261	19	Public Assistance: \$6M increase due to revised cost estimates for debris, emergency work, and utility projects in 4776 OK; \$66M net increase due to project sin formulation accelerated into review phases in 4781 TX. Individual Assistance: (\$6M) net decrease primarily due to reductions in manufactured housing and disaster case management in 4781 TX. Administration: (\$49M) decrease due to adjustments in staffing and technical assistance contract estimates in 4781 TX. Other Activity: \$2M.
Beryl		398	322	324	(76)	(2) Activity in 4798 TX: Public Assistance: \$1M net increase primarily due to debris project obligated more than projected. Individual Assistance: \$16M increase primarily due to revised housing costs.  Administration: (\$33M) net decrease due to revised personnel and facilities estimates.  Administration: (\$33M) net decrease primarily in personnel and facilities costs. Other Act \$1M\$.
Helene		7,100	13,448	13,935	6,348	(487) Increase for full year estimates for new catastrophic event.  Net decrease for revised cost estimates.
Milton		2,705	4,562	4,537	1,857	25 Increase for full year estimates for new catastrophic event.  Net increase for revised cost estimates.
CA WILDFIRES 2025		-	1,271	-	1,271	1,271 Increase for actual obligations for new catastrophic event. Increase for actual obligations for new catastrophic event.
DR Subtotal		57,178	67,557	65,947	9,108	1,610
Total	s	58,042 \$	68,440 \$	66,829 \$	9,127 \$	1,610

<sup>\*</sup>Based on FY 2025 spend plan baselines.

### **Building Resilient Infrastructure and Communities/Predisaster Mitigation** History and Fund Status as of January 31, 2025 (Dollars in Millions)

Amount   Series   Amount   Series   S		
6% Ser-Aside  6% Ser-Aside  7%	Fiscal Year 2019 (Applications Due by January 31, 2020)	T
MOFO   South of the Committed   South of the	70/ C.A. A.: 1.	
Notice of Funding Opportunity (NOFO) Awards to Date Administrative and Technical Assistance Obligations Fiscal Year 2020 (Applications Due by January 29, 2021)  679, Sect-Aside  NOFO Awards to Date Administrative and Technical Assistance Obligations  (22)  769, Sect-Aside  NOFO Awards to Date Administrative and Technical Assistance Obligations  (23)  769, Sect-Aside  (24)  769, Sect-Aside  (25)  769, Sect-Aside  (26)  760, Sect-Aside  (27)  760, Sect-Aside  (28)  760, Sect-Aside  (29)  760, Sect-Aside  (20)  760, Sect-Asid		
Administrative and Technical Assistance Obligations Fiscal Year 2020 (Applications Due by January 29, 2021)  %% Sert-Asside  613  NOFO NOFO NOFO NOFO NOFO NOFO Awards to Date Administrative and Technical Assistance Obligations Fiscal Year 2021 (Applications Due by January 28, 2022)  %% Sert-Asside  320 Administrative and Technical Assistance Obligations NOFO NOFO NOFO NOFO NOFO NOFO NOFO NOF		
Fiscal Year 2024 (Applications Due by January 29, 2021)   5% Set Aside		(217)
698 Set-Asiade	ë	
Son NOFO		613
(252   Administrative and Technical Assistance Obligations   (155   Administrative and Technical Assistance Obligations   (155   Administrative and Technical Assistance Obligations   (155   Administrative and Technical Assistance Obligations   (157   Administrative and Technical Assistance Obligations   (157   Administrative and Technical Assistance Obligations   (157   Administrative and Technical Assistance Obligations   (179   Administrative and Technical Assistance Obligations   (170   Administrative and Techn	NOFO	500
Fiscal Vear 2021 (Applications Due by January 28, 2022)   **Set-Asside	NOFO Awards to Date	(252)
200   200	Administrative and Technical Assistance Obligations	(2)
Additional Set-Aside from COVID-19  NOFO	Fiscal Year 2021 (Applications Due by January 28, 2022)	
1,000	6% Set-Aside	321
(364   Administrative and Technical Assistance Obligations	Additional Set-Aside from COVID-19	500
Administrative and Technical Assistance Obligations  (15 Fiscal Year 2022 (Applications Due by January 27, 2023) (11)  (26) (27) (27) (28) (27) (29) (29) (27) (29) (27) (27) (27) (27) (27) (27) (27) (27	NOFO	1,000
Fiscal Year 2022 (Applications Due by January 27, 2023) (b) 6% Set-Aside  Additional Set-Aside from COVID-19(1)  1/592 Infrastructure Investment and Jobs Act (2)  NOFO  NOFO  NOFO  SOFO  NOFO  NOFO  SOFO  NOFO  SOFO  NOFO  NOFO  SOFO  NOFO  SOFO  NOFO  NOFO  SOFO  NOFO  NOFO  SOFO  NOFO  SOFO  NOFO  SOFO  NOFO  SOFO  NOFO  NOFO  SOFO  NOFO  SOFO	NOFO Awards to Date	(364)
1,792	<u> </u>	(15)
1,792	Fiscal Year 2022 (Applications Due by January 27, 2023) <sup>(1)</sup>	
Infrastructure Investment and Jobs Act (23)  NOFO  NOFO  NOFO  NOFO  SOFO  SOFO  SOFO  SOFO  SOFO  SOFO  Infrastructure Investment and Jobs Act Transfers (23)  Administrative and Technical Assistance Obligations  (19  Fiscal Year 2023 (Applications Due by February 29, 2024)  SOFO  Soft-Aside  SOFO	6% Set-Aside	330
NOFO   2,295	Additional Set-Aside from COVID-19 <sup>(1)</sup>	1,792
NOFO   2,295	Infrastructure Investment and Jobs Act (2)	200
NOFO Awards to Date	NOFO	
Administrative and Technical Assistance Obligations   (19   Fiscal Year 2023 (Applications Due by February 29, 2024)   Fiscal Year (1903)	NOFO Awards to Date	(356)
Administrative and Technical Assistance Obligations   (19   Fiscal Year 2023 (Applications Due by February 29, 2024)   Fiscal Year (1903)	Infrastructure Investment and Jobs Act Transfers (2)	` ′
Fiscal Year 2023 (Applications Due by February 29, 2024)		(19)
6% Set-Aside Infrastructure Investment and Jobs Act (2)  NOFO (3)  NOFO (3)  NOFO (3)  Infrastructure Investment and Jobs Act Transfers (2)  Infrastructure Investment and Jobs Act Transfers (3)  Infrastructure Investment and Jobs Act Transfers (4)  Administrative and Technical Assistance Obligations  (49  Fiscal Year 2024 (Applications Due by April 18, 2025)  (6% Set-Aside  Infrastructure Investment and Jobs Act (3)  NOFO (3)  PDM Transfer (4)  NOFO (3)  PDM Transfer (4)  Infrastructure Investment and Jobs Act Transfers (2)  Administrative and Technical Assistance Obligations  (48  Fiscal Year 2025 (Applications Due by TBD)  (6% Set-Aside  Infrastructure Investment and Jobs Act (2)  NOFO  PDM Transfer (4)  Administrative Investment and Jobs Act (2)  NOFO  PDM Transfer (4)  Infrastructure Investment and Jobs Act (2)  NOFO  PDM Transfer (4)  NOFO  (50)  NOFO  (10)  Administrative Investment and Jobs Act (2)  NOFO  (11)  NOFO  (12)  NOFO  (13)  (14)  NOFO Awards to Date  Infrastructure Investment and Jobs Act Anticipated Transfers (2)  (15)  NOFO  (16)  NOFO Awards to Date  Infrastructure Investment and Jobs Act Anticipated Transfers (2)  (17)  NOFO Awards to Date  Infrastructure Investment and Jobs Act Anticipated Transfers (3)  (18)  NOFO Awards to Date  Infrastructure Investment and Jobs Act Anticipated Transfers (3)  (19)  NOFO Awards to Date  Infrastructure Investment and Jobs Act Anticipated Transfers (3)  (10)  NOFO Awards to Date  Infrastructure Investment and Jobs Act Anticipated Transfers (3)  (14)  NOFO Awards to Date  Infrastructure Investment and Jobs Act Anticipated Transfers (3)  (15)  (16)  NOFO Awards to Date  Infrastructure Investment and Jobs Act Anticipated Transfers (3)  (17)  (18)  Infrastructure Investment and Jobs Act Anticipated Transfers (3)  (19)  Infrastructure Investment and Jobs Act Anticipated Transfers (3)  (19)  Infrastructure Investment and Jobs Act Anticipated Transfers (3)  Infrastructure Investment and Infrastructure Investment and Jobs Act.  (3)  Infrastructure Investment and		
Infrastructure Investment and Jobs Act (2) 1,000 NOFO (3) 1,000 NOFO (3) 1,000 NOFO Awards to Date (35 Infrastructure Investment and Jobs Act Transfers (2) (1 Administrative and Technical Assistance Obligations (49 Fiscal Year 2024 (Applications Due by April 18, 2025) 6% Set-Aside (417 Infrastructure Investment and Jobs Act (2) (200 NOFO (3) 750 NOFO (3) 750 NOFO (437 NOFO Awards to Date (437 NOFO Awards to Date (448 Infrastructure Investment and Jobs Act Transfers (2) (1 Administrative and Technical Assistance Obligations (48 Fiscal Year 2025 (Applications Due by TBD) 6% Set-Aside (48 Infrastructure Investment and Jobs Act (2) (200 NOFO (3) (48 Infrastructure Investment and Jobs Act (40 Infrastructure Investment and Jobs Act (40 Infrastructure Investment and Jobs Act Anticipated Transfers (3) (48 Infrastructure Investment and Jobs Act Anticipated Transfers (3) (48 Infrastructure Investment and Jobs Act Anticipated Transfers (3) (48 Infrastructure Investment and Jobs Act Anticipated Transfers (3) (48 Infrastructure Investment and Jobs Act Anticipated Transfers (3) (48 Infrastructure Investment and Jobs Act Anticipated Transfers (3) (48 Infrastructure Investment and Jobs Act Anticipated Transfers (3) (48 Infrastructure Investment and Jobs Act Anticipated Transfers (3) (48 Infrastructure Investment and Jobs Act Anticipated Transfers (3) (48 Infrastructure Investment and Jobs Act Anticipated Transfers (3) (48 Infrastructure Investment and		686
1,000   NOFO (3)   (35   1,000   1,0		
NOFO Awards to Date  (35 Infrastructure Investment and Jobs Act Transfers (2) (1 Administrative and Technical Assistance Obligations (49 Fiscal Year 2024 (Applications Due by April 18, 2025)  (36 Set-Asside (47 Infrastructure Investment and Jobs Act (2) (20 NOFO (3) (20 NOFO (3) (3) (3) (3) NOFO Awards to Date (47 Infrastructure Investment and Jobs Act Transfers (2) (40 Infrastructure Investment and Jobs Act Transfers (3) (40 Infrastructure Investment and Jobs Act Transfers (3) (40 Infrastructure Investment and Jobs Act Transfers (3) (40 Infrastructure Investment and Jobs Act Transfers (4) (40 Infrastructure Investment and Jobs Act Transfers (3) (40 Infrastructure Investment and Jobs Act Anticipated Transfers (40 Infrastructure Investment and Infrastructure Investment and Infrastructure Investment and Infrastructure Investment and Infrastructure Investment Infras		
Infrastructure Investment and Jobs Act Transfers (2) Administrative and Technical Assistance Obligations  Fiscal Year 2024 (Applications Due by April 18, 2025)  6% Set-Aside  Infrastructure Investment and Jobs Act (2)  NOFO (3)  PDM Transfer (4)  NOFO Awards to Date  Infrastructure Investment and Jobs Act Transfers (2)  Administrative and Technical Assistance Obligations  (48  Fiscal Year 2025 (Applications Due by TBD)  6% Set-Aside  Infrastructure Investment and Jobs Act Transfers (3)  (10  Administrative and Technical Assistance Obligations  (30  NOFO  DDM Transfer (4)  NOFO Awards to Date  Infrastructure Investment and Jobs Act (2)  NOFO  DOM Transfer (4)  NOFO Awards to Date  Infrastructure Investment and Jobs Act Anticipated Transfers (2)  (10  Administrative and Technical Assistance Obligations  (20  NOFO  NOFO Awards to Date  Infrastructure Investment and Jobs Act Anticipated Transfers (2)  (21  Administrative and Technical Assistance Obligations  (22)  Note: Set-Aside currently available to fund future NOFOs beyond FY 2024.  (6% Set-Aside set-Aside currently available to fund future NOFOs beyond FY 2024.  (6% Set-Aside Set-Aside currently available to fund future NOFOs beyond FY 2024.  (6% Set-Aside Set-Aside currently available to fund future NOFOs beyond FY 2024.  (6% Set-Aside Currently available to fund future NOFOs beyond FY 2024.  (6% Set-Aside Currently available to fund future NOFOs beyond FY 2024.  (6% Set-Aside Currently available to fund future NOFOs beyond FY 2024.  (6% Set-Aside Currently available to fund future NOFOs beyond FY 2024.  (6% Set-Aside Anticipated Transfers (2)  (1)  (2)  (2)  (2)  (2)  (3)  (3)  (4)  (4)  (4)  (4)  (4)  (4		1
Administrative and Technical Assistance Obligations  (49  Fiscal Year 2024 (Applications Due by April 18, 2025)  6% Set-Aside  (10  Infrastructure Investment and Jobs Act (2)  NOFO (3)  NOFO (3)  NOFO (3)  NOFO (3)  NOFO (4)  NOFO (4)  NOFO Wards to Date  Infrastructure Investment and Jobs Act Transfers (2)  Administrative and Technical Assistance Obligations  (48  Fiscal Year 2025 (Applications Due by TBD)  6% Set-Aside  (208  Infrastructure Investment and Jobs Act (2)  NOFO  PDM Transfer (4)  NOFO  PDM Transfer (4)  NOFO  Administrative Investment and Jobs Act (2)  NOFO  PDM Transfer (4)  NOFO Awards to Date  Infrastructure Investment and Jobs Act Anticipated Transfers (2)  Administrative and Technical Assistance Obligations  (20  NORIO Set-Aside currently available to fund future NOFOs beyond FY 2024.  (6% Set-Aside currently available to fund future NOFOs beyond FY 2024.  (6% Set-Aside currently available to fund future NOFOs beyond FY 2024.  (6% Set-Aside currently available to fund future NOFOs beyond FY 2024.  (6% Set-Aside currently available to fund future NOFOs beyond FY 2024.  (6% Set-Aside currently available to fund future NOFOs beyond FY 2024.  (6% Set-Aside currently available to fund future NOFOs beyond FY 2024.  (60 Set-Aside Currently available to fund future NOFOs beyond FY 2024.  (60 Set-Aside Currently available to fund future NOFOs beyond FY 2024.  (60 Set-Aside Currently available to fund future NOFOs beyond FY 2024.  (60 Set-Aside Currently available to fund future NOFOs beyond FY 2024.  (60 Set-Aside Currently available to fund future NOFOs beyond FY 2024.  (60 Set-Aside Currently available to fund future NOFOs beyond FY 2024.  (60 Set-Aside Currently available to fund future NOFOs beyond FY 2024.  (61 Set-Aside Currently available to fund future NOFOs beyond FY 2024.  (62 Set-Aside Currently available to fund future NOFOs beyond FY 2024.  (62 Set-Aside Currently available to fund future NOFOs beyond FY 2024.  (63 Set-Aside Currently available to fund future NOFOs beyond FY 2024.  (64 S		ì
Fiscal Year 2024 (Applications Due by April 18, 2025)  6% Set-Aside  Infrastructure Investment and Jobs Act (2)  NOFO (3)  PDM Transfer (4)  NOFO Awards to Date  Infrastructure Investment and Jobs Act Transfers (2)  Administrative and Technical Assistance Obligations  (48  Fiscal Year 2025 (Applications Due by TBD)  6% Set-Aside  Infrastructure Investment and Jobs Act (2)  NOFO  NOFO  PDM Transfer (4)  NOFO Awards to Date  Infrastructure Investment and Jobs Act (2)  NOFO  PDM Transfer (4)  NOFO Awards to Date  Infrastructure Investment and Jobs Act Anticipated Transfers (2)  Administrative and Technical Assistance Obligations  NOFO (3)  PDM Transfer (4)  NOFO Awards to Date  Infrastructure Investment and Jobs Act Anticipated Transfers (2)  Administrative and Technical Assistance Obligations  (20  NOte: Set-Aside currently available to fund future NOFOs beyond FY 2024.  (6% Set-Asides - Allocations - Administrative Obligations).  Sociontoes:  (1) Pursuant to DRRA (P.L. 115-254). The potential COVID-19 BRIC set aside is \$3.7 billion; of that amount, FEMA has set aside \$2.8 billion with \$866 million remaining.  (2) Pursuant to P.L. 117-58, Infrastructure Investment and Jobs Act.  (3) On October 12, 2023, FEMA published the funding opportunity for \$1 billion for the FY 2023 BRIC program. On January 6, 2025,		(1)
6% Set-Aside  Infrastructure Investment and Jobs Act (2)  NOFO (3)  PDM Transfer (4)  NOFO Awards to Date  Infrastructure Investment and Jobs Act Transfers (2)  Administrative and Technical Assistance Obligations  (48  Fiscal Year 2025 (Applications Due by TBD)  6% Set-Aside  Infrastructure Investment and Jobs Act (2)  NOFO  PDM Transfer (4)  NOFO  PDM Transfer (4)  NOFO  PDM Transfer (4)  NOFO Awards to Date  Infrastructure Investment and Jobs Act (2)  NOFO  PDM Transfer (4)  NOFO Awards to Date  Infrastructure Investment and Jobs Act Anticipated Transfers (2)  Administrative and Technical Assistance Obligations  (20  NOFO (20  NOFO (3)  NOFO Awards to Date  Infrastructure Investment and Jobs Act Anticipated Transfers (2)  (1)  Administrative and Technical Assistance Obligations  (20  Note: Set-Aside currently available to fund future NOFOs beyond FY 2024.  (6% Set-Asides - Allocations - Administrative Obligations).  \$ 237  Footnotes:  (1) Pursuant to DRRA (P.L. 115-254). The potential COVID-19 BRIC set aside is \$3.7 billion; of that amount, FEMA has set aside \$2.8 billions with \$866 million remaining.  (2) Pursuant to P.L. 117-58, Infrastructure Investment and Jobs Act.  (3) On October 12, 2023, FEMA published the funding opportunity for \$1 billion for the FY 2023 BRIC program. On January 6, 2025,	<u> </u>	(49)
Infrastructure Investment and Jobs Act (2)  NOFO (3)  PDM Transfer (4)  NOFO Awards to Date  Infrastructure Investment and Jobs Act Transfers (2)  Administrative and Technical Assistance Obligations (48  Fiscal Year 2025 (Applications Due by TBD)  6% Set-Aside  Infrastructure Investment and Jobs Act (2)  NOFO  PDM Transfer (4)  NOFO Awards to Date  Infrastructure Investment and Jobs Act (2)  NOFO  PDM Transfer (4)  NOFO Awards to Date  Infrastructure Investment and Jobs Act Anticipated Transfers (2)  Administrative and Technical Assistance Obligations  Note: Set-Aside currently available to fund future NOFOs beyond FY 2024.  (6% Set-Asides - Allocations - Administrative Obligations)  Note: Set-Asides - Allocations - Administrative Obligations)  Footnotes: (1) Pursuant to DRRA (P.L. 115-254). The potential COVID-19 BRIC set aside is \$3.7 billion; of that amount, FEMA has set aside \$2.8 billion with \$866 million remaining. (2) Pursuant to P.L. 117-58, Infrastructure Investment and Jobs Act. (3) On October 12, 2023, FEMA published the funding opportunity for \$1 billion for the FY 2023 BRIC program. On January 6, 2025,		11.5
NOFO (3) PDM Transfer (4) NOFO Awards to Date Infrastructure Investment and Jobs Act Transfers (2) Administrative and Technical Assistance Obligations (48 Fiscal Year 2025 (Applications Due by TBD)  6% Set-Aside 208 Infrastructure Investment and Jobs Act (2) NOFO PDM Transfer (4) NOFO Awards to Date Infrastructure Investment and Jobs Act (2) NOFO PDM Transfer (4) NOFO Awards to Date Infrastructure Investment and Jobs Act Anticipated Transfers (2) Infrastructure Investment and Jobs Act Anticipated Transfers (2) Infrastructure Investment and Jobs Act Anticipated Transfers (3) Note: Set-Aside currently available to fund future NOFOs beyond FY 2024.  (6% Set-Asides - Allocations - Administrative Obligations) Note: Set-Asides - Allocations - Administrative Obligations) (6% Set-Asides - Allocations - Administrative Obligations) (1) Pursuant to DRRA (P.L. 115-254). The potential COVID-19 BRIC set aside is \$3.7 billion; of that amount, FEMA has set aside \$2.8 billion with \$866 million remaining. (2) Pursuant to P.L. 117-58, Infrastructure Investment and Jobs Act. (3) On October 12, 2023, FEMA published the funding opportunity for \$1 billion for the FY 2023 BRIC program. On January 6, 2025,		417
PDM Transfer (4)  NOFO Awards to Date  Infrastructure Investment and Jobs Act Transfers (2)  Administrative and Technical Assistance Obligations  (48  Fiscal Year 2025 (Applications Due by TBD)  6% Set-Aside  Infrastructure Investment and Jobs Act (2)  NOFO  PDM Transfer (4)  NOFO Awards to Date  Infrastructure Investment and Jobs Act Anticipated Transfers (2)  Administrative and Technical Assistance Obligations  (20  Note: Set-Aside currently available to fund future NOFOs beyond FY 2024.  (6% Set-Asides - Allocations - Administrative Obligations).  \$\begin{array}{c} \text{37} \\ \text{500} \\ \text{500} \\ \text{117-584}.  The potential COVID-19 BRIC set aside is \$3.7 billion; of that amount, FEMA has set aside \$2.8 billion with \$866 million remaining.  (3) On October 12, 2023, FEMA published the funding opportunity for \$1 billion for the FY 2023 BRIC program. On January 6, 2025,		200
Infrastructure Investment and Jobs Act Transfers (2) (1) Administrative and Technical Assistance Obligations (48) Fiscal Year 2025 (Applications Due by TBD) 6% Set-Aside 208 Infrastructure Investment and Jobs Act (2) 200 NOFO 200 NOFO 200 NOFO 200 NOFO 200 NOFO 300 NOFO 30		750
Infrastructure Investment and Jobs Act Transfers (2)  Administrative and Technical Assistance Obligations  Fiscal Year 2025 (Applications Due by TBD)  6% Set-Aside  Infrastructure Investment and Jobs Act (2)  NOFO  PDM Transfer (4)  NOFO Awards to Date  Infrastructure Investment and Jobs Act Anticipated Transfers (2)  Administrative and Technical Assistance Obligations  Note: Set-Aside currently available to fund future NOFOs beyond FY 2024.  (6% Set-Asides - Allocations - Administrative Obligations).  \$ 237  Footnotes:  (1) Pursuant to DRRA (P.L. 115-254). The potential COVID-19 BRIC set aside is \$3.7 billion; of that amount, FEMA has set aside \$2.8 billion with \$866 million remaining.  (2) Pursuant to P.L. 117-58, Infrastructure Investment and Jobs Act.  (3) On October 12, 2023, FEMA published the funding opportunity for \$1 billion for the FY 2023 BRIC program. On January 6, 2025,	PDM Transfer <sup>(4)</sup>	137
Administrative and Technical Assistance Obligations  Fiscal Year 2025 (Applications Due by TBD)  6% Set-Aside  Infrastructure Investment and Jobs Act (2)  NOFO  PDM Transfer (4)  NOFO Awards to Date  Infrastructure Investment and Jobs Act Anticipated Transfers (2)  Administrative and Technical Assistance Obligations  Note: Set-Aside currently available to fund future NOFOs beyond FY 2024.  (6% Set-Asides - Allocations - Administrative Obligations).  \$237  Footnotes:  (1) Pursuant to DRRA (P.L. 115-254). The potential COVID-19 BRIC set aside is \$3.7 billion; of that amount, FEMA has set aside \$2.8 billion with \$866 million remaining.  (2) Pursuant to P.L. 117-58, Infrastructure Investment and Jobs Act.  (3) On October 12, 2023, FEMA published the funding opportunity for \$1 billion for the FY 2023 BRIC program. On January 6, 2025,	NOFO Awards to Date	=
Administrative and Technical Assistance Obligations (48)  Fiscal Year 2025 (Applications Due by TBD)  6% Set-Aside 208  Infrastructure Investment and Jobs Act (2) 200  NOFO	Infrastructure Investment and Jobs Act Transfers (2)	(1)
6% Set-Aside Infrastructure Investment and Jobs Act (2) NOFO PDM Transfer (4) NOFO Awards to Date Infrastructure Investment and Jobs Act Anticipated Transfers (2) Administrative and Technical Assistance Obligations (20 Administrative and Technical Assistance Obligations) Note: Set-Aside currently available to fund future NOFOs beyond FY 2024. (6% Set-Asides - Allocations - Administrative Obligations). \$237 Footnotes: (1) Pursuant to DRRA (P.L. 115-254). The potential COVID-19 BRIC set aside is \$3.7 billion; of that amount, FEMA has set aside \$2.8 billion with \$866 million remaining. (2) Pursuant to P.L. 117-58, Infrastructure Investment and Jobs Act. (3) On October 12, 2023, FEMA published the funding opportunity for \$1 billion for the FY 2023 BRIC program. On January 6, 2025,	Administrative and Technical Assistance Obligations	(48)
6% Set-Aside Infrastructure Investment and Jobs Act (2) NOFO PDM Transfer (4) NOFO Awards to Date Infrastructure Investment and Jobs Act Anticipated Transfers (2) Administrative and Technical Assistance Obligations (20 Administrative and Technical Assistance Obligations) Note: Set-Aside currently available to fund future NOFOs beyond FY 2024. (6% Set-Asides - Allocations - Administrative Obligations). \$237 Footnotes: (1) Pursuant to DRRA (P.L. 115-254). The potential COVID-19 BRIC set aside is \$3.7 billion; of that amount, FEMA has set aside \$2.8 billion with \$866 million remaining. (2) Pursuant to P.L. 117-58, Infrastructure Investment and Jobs Act. (3) On October 12, 2023, FEMA published the funding opportunity for \$1 billion for the FY 2023 BRIC program. On January 6, 2025,	Fiscal Year 2025 (Applications Due by TBD)	
PDM Transfer (4)  NOFO Awards to Date  Infrastructure Investment and Jobs Act Anticipated Transfers (2)  Administrative and Technical Assistance Obligations  Note: Set-Aside currently available to fund future NOFOs beyond FY 2024.  (6% Set-Asides - Allocations - Administrative Obligations).  \$ 237  Footnotes:  (1) Pursuant to DRRA (P.L. 115-254). The potential COVID-19 BRIC set aside is \$3.7 billion; of that amount, FEMA has set aside \$2.8 billion with \$866 million remaining.  (2) Pursuant to P.L. 117-58, Infrastructure Investment and Jobs Act.  (3) On October 12, 2023, FEMA published the funding opportunity for \$1 billion for the FY 2023 BRIC program. On January 6, 2025,	6% Set-Aside	208
PDM Transfer (4)  NOFO Awards to Date  Infrastructure Investment and Jobs Act Anticipated Transfers (2)  Administrative and Technical Assistance Obligations  (20)  Note: Set-Aside currently available to fund future NOFOs beyond FY 2024.  (6% Set-Asides - Allocations - Administrative Obligations).  \$ 237  Footnotes: (1) Pursuant to DRRA (P.L. 115-254). The potential COVID-19 BRIC set aside is \$3.7 billion; of that amount, FEMA has set aside \$2.8 billion with \$866 million remaining.  (2) Pursuant to P.L. 117-58, Infrastructure Investment and Jobs Act.  (3) On October 12, 2023, FEMA published the funding opportunity for \$1 billion for the FY 2023 BRIC program. On January 6, 2025,	Infrastructure Investment and Jobs Act (2)	200
NOFO Awards to Date  Infrastructure Investment and Jobs Act Anticipated Transfers (2)  Administrative and Technical Assistance Obligations  Note: Set-Aside currently available to fund future NOFOs beyond FY 2024.  (6% Set-Asides - Allocations - Administrative Obligations).  Footnotes:  (1) Pursuant to DRRA (P.L. 115-254). The potential COVID-19 BRIC set aside is \$3.7 billion; of that amount, FEMA has set aside \$2.8 billion with \$866 million remaining.  (2) Pursuant to P.L. 117-58, Infrastructure Investment and Jobs Act.  (3) On October 12, 2023, FEMA published the funding opportunity for \$1 billion for the FY 2023 BRIC program. On January 6, 2025,	NOFO	-
NOFO Awards to Date  Infrastructure Investment and Jobs Act Anticipated Transfers (2)  Administrative and Technical Assistance Obligations  Note: Set-Aside currently available to fund future NOFOs beyond FY 2024.  (6% Set-Asides - Allocations - Administrative Obligations).  Footnotes:  (1) Pursuant to DRRA (P.L. 115-254). The potential COVID-19 BRIC set aside is \$3.7 billion; of that amount, FEMA has set aside \$2.8 billion with \$866 million remaining.  (2) Pursuant to P.L. 117-58, Infrastructure Investment and Jobs Act.  (3) On October 12, 2023, FEMA published the funding opportunity for \$1 billion for the FY 2023 BRIC program. On January 6, 2025,	PDM Transfer <sup>(4)</sup>	16
Administrative and Technical Assistance Obligations (20 Note: Set-Aside currently available to fund future NOFOs beyond FY 2024.  (6% Set-Asides - Allocations - Administrative Obligations). \$ 237 Footnotes:  (1) Pursuant to DRRA (P.L. 115-254). The potential COVID-19 BRIC set aside is \$3.7 billion; of that amount, FEMA has set aside \$2.8 billion with \$866 million remaining.  (2) Pursuant to P.L. 117-58, Infrastructure Investment and Jobs Act.  (3) On October 12, 2023, FEMA published the funding opportunity for \$1 billion for the FY 2023 BRIC program. On January 6, 2025,	NOFO Awards to Date	-
Administrative and Technical Assistance Obligations (20 Note: Set-Aside currently available to fund future NOFOs beyond FY 2024.  (6% Set-Asides - Allocations - Administrative Obligations). \$ 237 Footnotes:  (1) Pursuant to DRRA (P.L. 115-254). The potential COVID-19 BRIC set aside is \$3.7 billion; of that amount, FEMA has set aside \$2.8 billion with \$866 million remaining.  (2) Pursuant to P.L. 117-58, Infrastructure Investment and Jobs Act.  (3) On October 12, 2023, FEMA published the funding opportunity for \$1 billion for the FY 2023 BRIC program. On January 6, 2025,		(1)
(6% Set-Asides - Allocations - Administrative Obligations).  \$ 237 Footnotes: (1) Pursuant to DRRA (P.L. 115-254). The potential COVID-19 BRIC set aside is \$3.7 billion; of that amount, FEMA has set aside \$2.8 billion with \$866 million remaining. (2) Pursuant to P.L. 117-58, Infrastructure Investment and Jobs Act. (3) On October 12, 2023, FEMA published the funding opportunity for \$1 billion for the FY 2023 BRIC program. On January 6, 2025,	Administrative and Technical Assistance Obligations	(20)
Footnotes: (1) Pursuant to DRRA (P.L. 115-254). The potential COVID-19 BRIC set aside is \$3.7 billion; of that amount, FEMA has set aside \$2.8 billion with \$866 million remaining. (2) Pursuant to P.L. 117-58, Infrastructure Investment and Jobs Act. (3) On October 12, 2023, FEMA published the funding opportunity for \$1 billion for the FY 2023 BRIC program. On January 6, 2025,	Note: Set-Aside currently available to fund future NOFOs beyond FY 2024.	
(1) Pursuant to DRRA (P.L. 115-254). The potential COVID-19 BRIC set aside is \$3.7 billion; of that amount, FEMA has set aside \$2.8 billion with \$866 million remaining. (2) Pursuant to P.L. 117-58, Infrastructure Investment and Jobs Act. (3) On October 12, 2023, FEMA published the funding opportunity for \$1 billion for the FY 2023 BRIC program. On January 6, 2025,	(6% Set-Asides - Allocations - Administrative Obligations).	\$ 237
billion with \$866 million remaining. (2) Pursuant to P.L. 117-58, Infrastructure Investment and Jobs Act. (3) On October 12, 2023, FEMA published the funding opportunity for \$1 billion for the FY 2023 BRIC program. On January 6, 2025,	Footnotes:	_
(2) Pursuant to P.L. 117-58, Infrastructure Investment and Jobs Act. (3) On October 12, 2023, FEMA published the funding opportunity for \$1 billion for the FY 2023 BRIC program. On January 6, 2025,		1
(3) On October 12, 2023, FEMA published the funding opportunity for \$1 billion for the FY 2023 BRIC program. On January 6, 2025,	<u> </u>	
	FEMA published the funding opportunity for \$750 million for the FY 2024 BRIC program.	